# PANAGET

——Wood Flooring & Wall Panelling —













#### Laying systems



Unifit Click: Glue-free floating installation



2BeClick: Glue-free floating installation



Floating glued installation



Glue down installation

#### **Finishes**



Matt lacquer More info page 45



Satin lacquer More info page 45



More info page 45

### Compatibility with underfloor heating



Compatible with low-temperature underfloor heating More info page 40



Compatible with reversible underfloor heating and cooling sytems More info page 41



# TABLE OF CONTENTS



### **GLOSSARY**

**Flooring Dimensions Our Wood Grading Bevels & Types of Finishes** 

9 **Species** 10 **Finishes** 

#### **ENGINEERED TWO STRIP**

Orféo 139 click / 11 mm Orféo 139 click / 14 mm 13

#### **ENGINEERED SINGLE PLANKS**

FIXED LENGTHS

Single plank 139 click Unifit / 12 mm

FINGER IOINTED LENGTHS:

Alto 139 and 184x2010 click Unifit / 12 mm

Alto 139x1210 click Unifit / 12 mm

RANDOM LENGTH & FIXED PACKING:

Diva 90 click / 12 mm 17 Diva 139 click / 12 mm 18 19 Diva 139 click / 14 mm 20 Diva 139 T&G / 14 mm Diva 184 click / 12 mm 21 Diva 184 click / 14 mm 22 23 Diva 184 T&G / 14 mm Diva 184 T&G / 15 mm Diva 223 T&G / 15 mm 24

#### P. 25 PATTERNS

Herringbone 90 and 139 Chevron 90 and 139

Carmen 27

#### P. 28 SOLIDS

Sonate 90 and 140

29 Ulysse

### P. 30 AGED FLOORING COLLECTIONS

Zenitude-Origine Zenitude-Salvagio 31

Shabi

### P. 32 ACCESSORIES

Laying accessories 33 **Finishing accessories** 35 **Maintenance accessories** 

### P. 36 CONCEPT BOIS MURAL (wall panelling)

Technical scheme 37 Wall panelling range



French oak Vert cabane <mark>CBM 14</mark>1

#### Technical specifications and performance statements for all products are available at: www.panaget.com

### P. 38 ADVICE & TOOLS

38 Classes of use 39 **Practical advice** 

40 Underfloor heating and cooling system

42 **Fitting instructions** 43 Discover the Panaget range Care and cleaning 44

46 **Expoz by Panaget** 48 & 49 Guarantee and general terms of sale

### P. 50 PANAGET COLOUR CHART

The 24 Panaget finishes



For design, creation and manufacture, choose the French quality.



Flooring with a certified origin. 100% French oak offers superior mechanical properties, high density, incredible industrial adaptability, an international recognition... As such, there is no better choice. Genuine French oak from sustainably managed forests for nearly two centuries.



Panaget has been PEFC certified since 2002. All the PEFC certified products are indicated as such on our product sheets available and dowloadable on our website www.panaget.com



9001:2015

Our quality department sets up quality processes at each production steps to never settle for the second best.



At Panaget, our flooring range and wall panelling products comply with all EU health and safety directives.



Your wood flooring or wall panelling will be a unique, one-off piece made with Panaget's signature care and attention to detail. This guarantee is our commitment to fully satisfy you. For more details, see page 48.





# FOR YOUR PROJECT, CHOOSE PANAGET WOOD FLOORING & WALL PANELLING





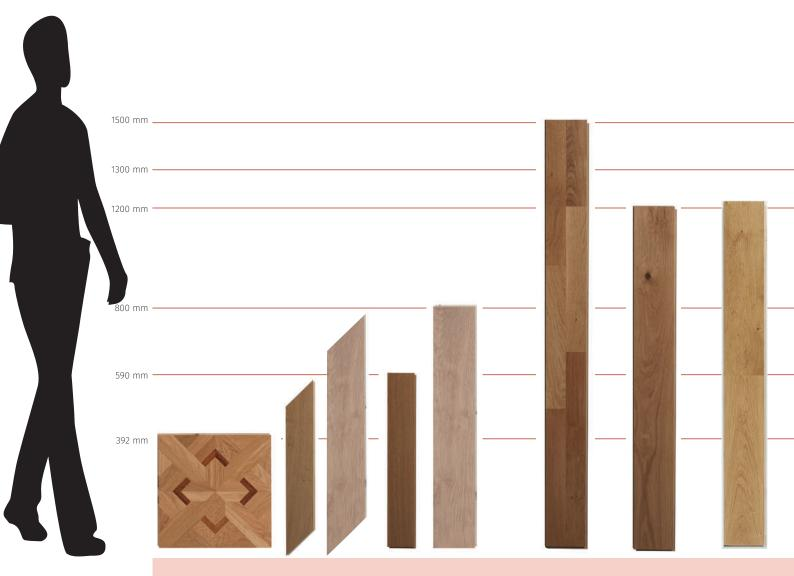






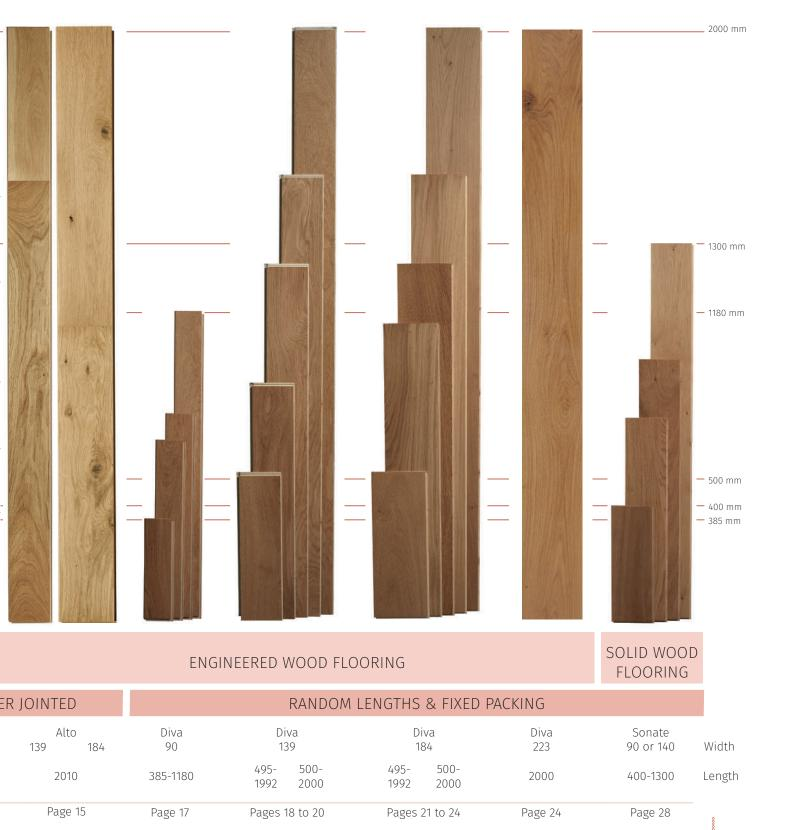
### FLOORING DIMENSIONS

Whether you are opting for engineered flooring or solid wood flooring, single plank or two-strip, make sure that you carefully measure the size of your room, the decor, the style that you want to achieve and then make your choice! The graphic below summarizes all the possible options!



#### ENGINEERED WOOD FLOORING

		PA <sup>-</sup>	TTERN	FIXED	FIXED LENGTH			
Width Length	Carmen 392 392	Che <sup>-</sup> 90 589	vron 139 789	Herrin 90 590	gbone 139 800	Orféo 139 1500	Single plank 139 1210	Alto 139 1210
	Page 27	Page 26		Page 25		Pages 12-13	Page 14	Page 16





## OUR WOOD GRADING

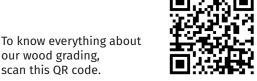


We never stand for the second best: we only use the best quality genuine French oak. Flooring with a certified origin. 100% French oak offers superior mechanical properties, high density, incredible industrial adaptability. As such, there is no better choice.

Wood is natural and has multiple peculiarities that is why we organize it by appearance. Find out more here about our 8 gradings on their unfinished aspect.

To sublimate them, we will carry out many operations (planing, sanding, brushing, etc.) before applying the finish that can be satin, matt or oiled.

Find out about the 24 shades on the colour chart on pages 50 and 51.



our wood grading, scan this QR code.



Classic (Select): light and dark wood, black knots, medular



Authentic (Middle grade): light and dark wood, black knots, filled knots, partially opened knots, discolouration, black marks, cracks.

The size of the knots is proportional to the width of the planks



Tradition: light and dark wood, black knots, filled knots, partially opened knots, discolouration, black marks, filled cracks, sapwood.



**Zenitude (Rustic):** light and dark wood, black knots, filled knots, opened knots, discolouration, cracks, splits, sapwood. Grade with all the peculiarities of the wood without limitation.

The size of the knots is proportional to the width of the

planks.
Zenitude is available in two other surface aspects:
- Origine (characterized by aged bevels) &
- Salvagio (characterized by structured, sometimes irregular facings).



Mix: light and dark wood, black knots, filled knots, opened knots, discolouration without limitation, cracks, splits, all sapwood allowed. Grade with all the peculiarities of the wood without limitation.

The size of the knots is proportional to the width of the planks.



Intenso: light and dark wood, black knots, filled knots, partially opened knots, all discolouration, cracks, sapwood without limitation, bluish sapwood. Grade with all the peculiarities of the wood without limitation.



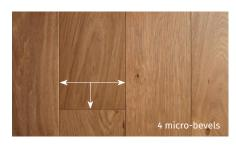
### BEVELS & TYPES OF FINISHES

The bevel is the border and edge of the plank, two planks cut together will leave a bevel in between. Cut at 45 degrees to the main face.

But that is not all: bevels are also decorative in order to highlight the width of the plank in your room.

Choose the bevels you like across all our ranges.









We apply three types of finishes on our floors:







Whether you choose a light or dark wood, the colour of your new wood floors will evolve over time as a result of exposure to UV light. You can see this natural oxydation by moving a rug or a piece of furniture covering the floor few weeks after it has been laid. The lighter area will take on the same colour as the rest of the wood floors within a few weeks. The uncovered part of the floor will come back to its original colour within a few weeks.



Origin: France Light brown wood Light and dark wood - knots Available in all formats except Ulysse



Origin: Canada Light to dark brown wood Light and dark wood Available as: Diva 139 click, 12 mm Diva 139 T&G, 14 mm



Origin: North America Grey brown to dark brown wood Light and dark wood - knots - sapwood Available as: Diva 139 click, 12 mm Diva 139 T&G, 14 mm Herringbone 139 T&G, 13 mm wood species sensitive to UV-light



Origin: France Flamed red wood Light and dark wood - knots - all pecularities accepted Available as: Diva 139 click, 14 mm



Origin: Indonesia Yellowish brown to dark brown Variation in colour from one strip to the next - quarter - sawn - knots discolouration allowed Available as: Ulysse 90, 12 mm



Lacquer\* or Oil? The choice is yours! Our finishes have all one thing in common: they bring out the natural character of the wood. Lacquered or oiled, our finishes always respect the wood beauty. Some specifications about our finishes below:

\*Lacguer = Polyurethane





#### **OUR COLLECTIONS**

#### **TIMELESS NATURAL HUES**

#### **DAYLIGHT WHITES**

#### Extra matt lacquer



Our lacquer is extra matt. Our wood floors are covered by five to seven coats of Ecostrong lacquer in our factory.

factory-applied This acrylic lacquer, UV-cured, contains corundum particles giving an ultrahard surface.

Our high-quality state-ofthe-art lacquered ensure effective protection against all wood floor's traditional enemies: abrasion, scratches, stains, etc.

It is available in satin and



#### **BOIS FLOTTÉ**

Brushed, matt lacquered with unfinish aspect

#### TOPAZE

Brushed, matt lacquered

#### MIEL

Brushed, natural matt lacquered



#### SAPHIR

Brushed, white matt lacquered

#### LINEN

Brushed, light white matt lacquered

### Satin lacquer



matt versions.



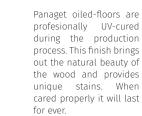
#### SATIN

Unbrushed, satin lacquered

#### **OPALE**

Brushed, satin lacquered





After installation, apply a thin coat of Panaget natural maintenance oil. Find our maintenance accessories page 35.



#### NATURAL OIL

Brushed, matt natural oiled

#### SABLE

Natural brushed, white patina matt oiled



#### SHABI CHAUX

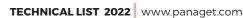
Brushed, aged-finish white matt oiled

#### WHITE OIL

Brushed, white matt oiled

#### TUFEAU

Unbrushed chalk-tone matt oiled



Visualize each of our finishes in your interior, thanks to Imagine by Panaget.

To discover here:









#### **SUBTLE GREYS**



#### CAFÉ CRÈME

Brushed, coffee latte tone matt lacquered



Brushed, taupe-tone matt lacquered



ARGILE Brushed, clay-tone matt lacquered

#### HABANO

Brushed, tobacco-leaftone matt lacquered



#### FAUVE

Brushed, brown satin lacquered



#### RAFIA

Brushed, raffia-tone matt oiled



#### **GREY OIL**

Brushed, grey matt oiled



#### CENDRE

Brushed, ash grey matt oiled



#### FLANELLE

Brushed, grey-browntone matt oiled



### CUIR

Brushed, old leathertone matt oiled



### CUIVRE

Unbrushed, brown copper tone matt oiled



Brushed, dark browntone matt oiled

> You can find the entire **Panaget collection** in the colour chart on pages 50 and 51.




### Orféo 139 / 11mm click

Engineered two strip to fixed length, HDF core - square edged Made under the patent EN 13489



Species	Grade	Finishes	Lacquer	Oil	Bevel type		Item number	Photo in the catalogue 2022-2023 or on
•••••	<b>classic</b> (select)	bois flotté	0	•••••	•••••	•••••	1005781	panaget.com
	classic (select)	satin			square edged	23	1005771	panaget.com
FRENCH OAK	classic (select)	topaze					1005782	panaget.com
	tradition	sable*		•	square edged	22	1017894	panaget.com
	tradition	saphir			Square eugeu	23	1006935	panaget.com
	tradition	satin			square edged	23	1006919	page 17

<sup>\*</sup>While stocks last.



#### CHARACTERISTICS

***************************************	·····
Length more details on pages 6 and 7	1500 mm
Width	139 mm
Thickness	11 mm
Wear layer	2.5 mm
Core	HDF

### PACKING

~~~~~~~~~~~~~~~~~~~~~~~~~~~~~~~~~~~~~~~						
Weight / sqm	8.9 kg					
Sqm / pack	1.67 (8 planks)					
Pack / pallet	60					
Sqm / pallet	100.20					





- floating installation using plastic DPM + Isol 20 - or fully glue down using our special presto PM glue








# **Orféo 139** / 14mm click

Engineered two strip to fixed length, HDF core - square edged Made under the patent EN 13489



Species	Grade	Finishes	Lacquer	Oil	Bevel type	Class of use	Item number	Photo in the catalogue 2022-2023 or on
•••••	classic (select)	bois flotté			square edged	31	1005750	panaget.com
	classic (select)	satin			Square eugeu		1005751	panaget.com
FRENCH	tradition	cuir		•			1016636	panaget.com
OAK	tradition	sable*		•	square edged	31	1017895	panaget.com
	tradition	saphir					1006929	panaget.com
	tradition	satin			square edged	31	1006920	page 17

<sup>\*</sup>While stocks last.



#### **CHARACTERISTICS**

***************************************	~~~~~~~~~~~~~~~~~~~~~~~~~~~~~~~~~~~~~~~
Length more details on pages 6 and 7	1500 mm
Width	139 mm
Thickness	14 mm
Wear layer	3.4 mm
Core	HDF

#### PACKING

***************************************							
Weight / sqm	11.8 kg						
Sqm / pack	1.46 (7 planks)						
Pack / pallet	50						
Sqm / pallet	73.00						





- floating installation using plastic DPM + Isol 20 - or fully glue down using our special presto PM glue



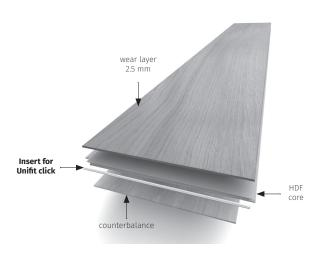


# SINGLE PLANK 139 / 12MM CLICK UNIFIT

Engineered to fixed length, HDF core - 2 bevels Made under the patent EN 13489



Species	Grade	Finishes	Lacquer	Oil	Bevel type	Class of use	Item number	Photo in the catalogue 2022-2023 or on
Single pla			***************************************			••••••		•••••
	mix	bois flotté					1017681	panaget.com
FRENCH	mix	linen			2 bevels		1017682	panaget.com
OAK	mix	opale				23	1017683	panaget.com
	mix	topaze					1017684	panaget.com



#### **CHARACTERISTICS**

Length more details on pages 6 and 7	1210 mm
Width	139 mm
Thickness	12 mm
Wear layer	2.5 mm
Core	HDF

#### PACKING

	***************************************
Weight / sqm	9.9 kg
Sqm / pack	1.85
Pack / pallet	45
Sqm / pallet	83.25





- floating installation using plastic DPM + Isol 20 our special presto PM glue








## ALTO 139 OU 184×2010 / 12MM CLIC UNIFIT

Engineered twin & single-stave plank, HDF core - 2 bevels Made under the patent EN 13489



Species	Grade	Finishes	Lacquer	Oil	Bevel type	Class of use	Item number	Photo in the catalogue 2022-2023 or on
Alto 139x2			•••••		•••••			
FRENCH	mix	bois fotté				22	1017694	panaget.com
OAK	mix	topaze			2 bevels	23	1017695	panaget.com
Species	Grade	Finishes	Lacquer	Oil	Bevel type	Class of use	Item number	Photo in the catalogue 2022-2023 or on
Alto 184x2010								
FRENCH	mix	bois fotté					1018730	panaget.com
OAK	mix	topaze			2 bevels	23	1018731	panaget.com

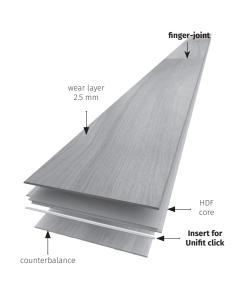
#### The finger-joint allows to simulate a real random length wood floor.



By order: 25% of full length planks 75% of finger-jointed planks

Package made up of 7 planks (1 plank can be replaced by 2 planks, equivalent to 2010 mm).

- 1505 + 505 mm
- 1205 + 805 mm
- 1005 + 1005 mm



CHARACTERISTICS	139	184
Length more details on pages 6 and 7	2010 mm	2010 mm
Width	139 mm	184 mm
Thickness	12 mm	12 mm
Wear layer	2.5 mm	2.5 mm
Core	HDF	HDF
PACKING	139	184
Weight / sqm	9.9 kg	9.9 kg
Sqm / pack	1.96	1.85
Pack / pallet	45	48





- floating installation using plastic DPM + Isol 20 or fully glue down using
- our special presto PM glue



fully glue down using our special presto PM glue



88.20

Sqm / pallet

88.80




### **ALTO 139×1210** / 12MM CLICK **UNIFIT**

Engineered twin & single-stave plank, HDF core - 2 bevels Made under the patent EN 13489

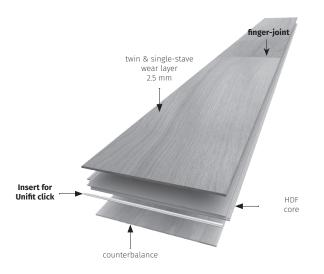


Species	Grade	Finishes	Lacquer	Oil	Bevel type	Class of use	Item number		Photo in the catalogue 2022-2023 or on
FRENCH OAK	tradition	bois flotté	•		***************************************	***************************************	1017696	***************************************	panaget.com
	tradition	café crème					1020643	NEW	panaget.com
	tradition	sable		•	2 bevels	23	1017896		page 29
	tradition	satin					1017699		panaget.com
	tradition	topaze					1017700		panaget.com
	zenitude (rust		۵	2 bevels	23	1017702		page 32	

#### The finger-joint allows to simulate a real random length wood floor.



By order: 25% of full length planks 75% of finger-jointed planks



#### **CHARACTERISTICS**

Twin & single-stave length 1210 mm

1 plank = 1210 mm

1 plain - 1210 iiiiii (25% full-length planks garantee per pack) 1 plank = 805 + 405 mm 1 plank = 705 + 505 mm 1 plank = 605 + 605 mm

139 mm
12 mm
2.5 mm

#### **PACKING**

Core

Weight / sqm 9.9 kg  Sqm / pack 1.85  Pack / pallet 45				
Weight / sqm	9.9 kg			
Sqm / pack	1.85			
Pack / pallet	45			
Sqm / pallet	83.25			

HDF





- floating installation using plastic DPM + Isol 20 - or fully glue down using our special presto PM glue








# **DIVA 90** / 12MM CLICK

Engineered single plank to random lengths, HDF core - 4 bevels Made under the patent EN 13489



Species	Grade	Finishes	Lacquer	Oil	Bevel type	Class of use			Photo in the catalogue 2022-2023 or on
FRENCH OAK	classic (select)	linen	•	***********	•••••	•••••	1020641	NGU	panaget.com
	classic (select)	satin			4 bevels	23	1005768		panaget.com
	classic (select)	topaze					1005769		panaget.com
	<b>authentic</b> (middle grade)	cuir		•	4 bevels	23	1014174		panaget.com
	zenitude (rustic,	) bois flotté			4 bevels		1015663		panaget.com



#### CHARACTERISTICS

Lengths more details on pages 6 and 7	385 to 1180 mm
Width	90 mm
Thickness	12 mm
Wear layer	2.5 mm
Core	HDF

#### PACKING

FACTING						
Weight / sqm	9.9 kg					
Sqm / pack	1.47					
Pack / pallet	44					
Sqm / pallet	64.68					





- floating installation using plastic DPM + Isol 20 - or fully glue down using our special presto PM glue







### **DIVA 139** / 12MM CLICK

Engineered wide single plank random lengths, HDF core - 4 bevels Made under the patent EN 13489



Species	Grade	Finishes	Lacquer	Oil	Bevel type	Class of use	Item number	Photo in the catalogue 2022-2023 or on
***************************************	classic (select)	bois flotté	•	>>>>>>>	•••••		1005774	panaget.com
	classic (select)	opale	<b>☆</b> <b>☆</b>		4 bevels	23	1005776	page 18
	classic (select)	satin		4 bevets	23	1005777	panaget.com	
	classic (select)	topaze				1005764	panaget.com	
	<b>authentic</b> (middle grade)	bois flotté				23	1017897	panaget.com
	authentic (middle grade))	cuir		•			1014176	page 60
	<b>authentic</b> (middle grade)	linen			4 bevels		1000299	page 36
	<b>authentic</b> (middle grade)	miel				1019167	panaget.com	
FRENCH	authentic (middle grade)	topaze					1000300	panaget.com
OAK	zenitude (rustic)	bois flotté					1007643	page 13
	zenitude (rustic)	café crème	lacktriangle	<b>.</b>	4 bevels	23	1019168	pages 46-47
	zenitude (rustic)	linen	lacktriangle				1007649	pages 57
	zenitude (rustic)	natural oil					1007645	pages 34-35
	zenitude (rustic)	rafia					1007638	panaget.com
	zenitude (rustic)	sable					1017898	panaget.com
	zenitude (rustic)	tufeau					1007639	panaget.com
	zenitude (rustic)	white oil					1007644	panaget.com
	intenso	bois flotté					1017017	pages 14-15
	intenso	cuir			4 bevels	23	1015661	panaget.com
	intenso	tufeau					1015662	panaget.com
Canadian	maple*	satin	** **		4 bevels	23	1001177	panaget.com
US walnu	t#	satin	<b>**</b>		4 bevels	21	1001192	page 70

<sup>\*</sup>US walnut is very sensitive to UV-light causing colour variations over the years. It should therefore not be laid in front of large windows. \*Canadian maple is not compatible with heating/cooling system.



80% of the surface of the package is made with planks greater than 1m.

#### **CHARACTERISTICS**

00000	000000000000000000000000000000000000000	******************************
	engths ore details on pages 6 and 7	495 to 1992 mm
Wi	idth	139 mm
Th	nickness	12 mm
We	ear layer	2.5 mm
Co	ore	HDF

PACKING	
Weight / sqm	9.9 kg
Sqm / pack	1.38
Pack / pallet	65
Sam / pallet	89.70





- floating installation using plastic DPM + Isol 20 - or fully glue down using our special presto PM glue







## **DIVA 139** / 14MM CLICK

Engineered wide single plank random lengths, HDF core - 4 bevels Made under the patent EN 13489



Species	Grade	Finishes	Lacquer	Oil	Bevel type	Class of use	Item number	Photo in the catalogue 2022-2023 or on
	classic (select)	bois flotté		*************			1019701	panaget.com
	classic (select)	linen	lacktriangle				1019702	panaget.com
	classic (select)	opale			4 bevels	31	1006162	page 18
	classic (select)	satin					1000553	panaget.com
	classic (select)	topaze					1000554	panaget.com
	<b>authentic</b> (middle grade)	bois flotté			<b>♦</b> 4 bevels	31	1019700	panaget.com
FRENCH	<b>authentic</b> (middle grade)	cuir		•			1019704	page 60
OAK	<b>authentic</b> (middle grade)	miel					1019705	panaget.com
	<b>authentic</b> (middle grade)	saphir		4 Devets	31	1019706	page 33	
	<b>authentic</b> (middle grade)	topaze				1019703	panaget.com	
	authentic (middle grade)	tufeau		•	<b>\</b>		1019707	panaget.com
	zenitude (rustic)	bois flotté	lacktriangle				1019708	page 13
	zenitude (rustic)	fauve			4 bevels	31	1019709	page 61
	zenitude (rustic)	natural oil					1019710	panaget.com
		bois flotté					1019712	page 66
Flamed b	acch*	cuivre			4 bevels	31	1019714	pages 64-65
riailleu i	Jeecii	natural oil			4 Devets	31	1019713	page 67
		satin					1019711	page 68

<sup>\*</sup>Beech is very sensitive to UV-light causing colour variations over the years. It should therefore not be laid in front of large windows.



80% of the surface of the package is made with planks greater than 1m.

#### **CHARACTERISTICS**

Pack / pallet

Sqm / pallet

Lengths more details on pages 6 and 7	495 to 1992 mm
Width	139 mm
Thickness	14 mm
Wear layer	3.4 mm
Core	HDF
PACKING	***************************************
Weight / sqm	11.6 kg
Sqm / pack	1.38





- floating installation using plastic DPM + Isol 20 - or fully glue down using our special presto PM glue For Flamed Beech, fully glue down only using our special presto PM glue



55

75.90




# DIVA 139 / 14MM TONGUE & GROOVE

Engineered wide single plank random lengths, plywood core Made under the patent EN 13489



Species	Grade - Surface aspects	Finishes	Lacquer	Oil	Bevel type	Class of use	Item number	Photo in the catalogue 2022-2023 or on
	<b>classic</b> (select)	bois flotté	lacktriangle		4 bevels		1014261	panaget.com
	classic (select)	linen				31	1019715	panaget.com
	classic (select)	opale				31	1019716	page 18
	classic (select)	topaze					1019717	panaget.com
	classic (select)	satin			square edged		1005748	panaget.com
FRENCH OAK	authentic (middle grade)	topaze			4 bevels	31	1000297	panaget.com
	zenitude - salvagio	grey oil		•	2 bevels and sawing marks	24	1014171	page 51
	zenitude - salvagio	natural oil		•		31	1014172	page 25
	zenitude - origine	cuir		•			1006522	pages 58-59
	zenitude - origine	sable		•	2 aged bevels	31	1016633	panaget.com
	zenitude - origine	tufeau		•			1006521	panaget.com
Canadian	maple*	satin			4 bevels	31	1001102	panaget.com
US walnu		satin			4 bevels	22	1019718	page 70

<sup>\*</sup>US walnut is very sensitive to UV-light causing colour variations over the years. It should therefore not be laid in front of large windows. \*Canadian maple is not compatible with heating/cooling system. // While stocks last.



80% of the surface of the package is made with planks greater than 1m.

#### **CHARACTERISTICS**

500 to 2000 mm more details on pages 6 and 7 Width 139 mm Thickness 14 mm Wear layer 3.4 mm Core plywood

#### **PACKING**

	>>>>>>>
Weight / sqm	7.4 kg
Sqm / pack	1.39
Pack / pallet	55
Sqm / pallet	76.45





- floating installation gluing T&G and using plastic DPM + Isol 20
- or fully glue down using our special presto PM glue






### **DIVA 184** / 12MM CLICK

Engineered extra-wide single plank random lengths, HDF core - 4 bevels Made under the patent EN 13489



Species	Grade	Finishes	Lacquer	Oil	Bevel type	Class of use	Item number	Photo in the catalogue 2022-2023 or on
***************************************	classic (select)	bois flotté	•	***************************************	4 bevels	23	1019817	page 12
	authentic (middle grade)	bois flotté	•				1000059	pages 10-11
	<b>authentic</b> (middle grade)	cuir		•	4 bevels	23	1014179	panaget.com
	<b>authentic</b> (middle grade)	opale			4 Devets		1000060	page 19
	authentic (middle grade) topa	topaze					1000061	panaget.com
FRENCH OAK	zenitude (rustio	e) bois flotté					1016424	panaget.com
	zenitude (rustio	e) flanelle		•			1007317	page 54
	zenitude (rustic) linen	4 bevels	23	1007320	panaget.com			
	zenitude (rustio	rafia		•	4 Devets	23	1007318	page 50
	zenitude (rustic,	sable		•			1017917	page 30
	zenitude (rustic	tufeau		۵			1007319	page 40



#### 80% of the surface of the package is made with planks greater than 1m.

#### **CHARACTERISTICS**

Lengths more details on pages 6 and 7	495 to 1992 mm
Width	184 mm
Thickness	12 mm
Wear layer	2.5 mm
Core	HDF

#### **PACKING**

Weight / sqm	9.9 kg
Sqm / pack	2.20
Pack / pallet	40
Sqm / pallet	88





- floating installation using plastic DPM + Isol 20 - or fully glue down using our special presto PM glue








## **DIVA 184 /** 14MM CLICK

Engineered extra-wide single plank random lengths, HDF core - 4 bevels Made under the patent EN 13489



Species	Grade	Finishes	Lacquer	Oil	Bevel type	Class of use	Item number		Photo in the catalogue 2022-2023 or on
***************************************	<b>authentic</b> (middle grade)	bois flotté	•	***************************************	4 bevels	31	1016640		pages 12-13
FRENCH	authentic (middle grade)	topaze			4 Devets	31	1000065		panaget.com
OAK	intenso	bois flotté			4 bevels	31	1019818		panaget.com
	intenso	cuir		•	. 550015		1020642	NEW	panaget.com



80% of the surface of the package is made with planks greater than 1m.

#### **CHARACTERISTICS**

000000000000000000000000000000000000000	000000000000000000000000000000000000000
Lengths more details on pages 6 and 7	495 to 1992 mm
Width	184 mm
Thickness	14 mm
Wear layer	3.4 mm
Core	HDF

#### **PACKING**

11.6 kg
1.83
40
73.20
1





- floating installation using plastic DPM + Isol 20 - or fully glue down using our special presto PM glue






## **DIVA 184** / 14MM TONGUE &

Engineered extra-wide single plank random lengths, plywood core Made under the patent EN 13489



Species	Grade - Surface aspects	Finishes	Lacquer	Oil	Bevel type	Class of use	Item number		Photo in the catalogue 2022-2023 or on
***************************************	classic (select)	bois flotté	•	•••••	•••••	***************************************	1006159	***************************************	page 12
	classic (select)	satin			4 bevels	31	1006161		page 16
	classic (select)	topaze					1006158		page 20
	authentic (middle grade)	bois flotté					1016634		pages 10-11
	authentic (middle grade)	cuir		۵			1014166		panaget.com
	authentic (middle grade)	miel			4 bevels	31	1019170		pages 26-27
	<b>authentic</b> (middle grade)	saphir					1000069		panaget.com
	authentic (middle grade)	topaze					1000070		panaget.com
	zenitude (rustic)	argile#			2 bevels	31	1016189		page 56
	zenitude (rustic)	bois flotté					1007330		panaget.com
	zenitude (rustic)	café crème					1019171		panaget.com
	zenitude (rustic)	cendre					1016405		page 52
FRENCH	zenitude (rustic)	fauve					1016472		panaget.com
OAK	zenitude (rustic)	flanelle					1007324		page 54
	zenitude (rustic)	grey oil					1007332		panaget.com
	zenitude (rustic)	natural oil			4 bevels	31	1007333		panaget.com
	zenitude (rustic)	linen					1007314		panaget.com
	zenitude (rustic)	rafia					1007325		page 50
	zenitude (rustic)	sable					1019280	NEW	page 30
	zenitude (rustic)	topia					1007329		page 53
	zenitude (rustic)	tourbe					1014165		page 62
	zenitude (rustic)	tufeau					1007326		page 40
	zenitude (rustic)	white oil					1007331		panaget.com
	zenitude - origine	cuir		•	<del>.</del>		1006550		panaget.com
	zenitude - origine	sable			0	24	1016635		panaget.com
	zenitude - origine	tourbe		۵	2 aged bevels	31	1006552		panaget.com
	zenitude - origine	tufeau					1006551		pages 38-39

"Argile is a tint that acts on wood's natural tannin properties to create an aged finish. In some cases, the shade may change slightly over time.



80% of the surface of the package is made with planks greater than 1m.

#### **CHARACTERISTICS**

500 to 2000 mm Lengths more details on pages 6 and 7 Width 184 mm Thickness 14 mm Wear layer 3.4 mm Core plywood **PACKING** Weight / sqm 7.4 kg Sqm / pack 1.84 Pack / pallet 44 Sqm / pallet 80.96





- floating installation gluing T&G and using plastic DPM
- + Isol 20
- or fully glue down using our special presto PM glue





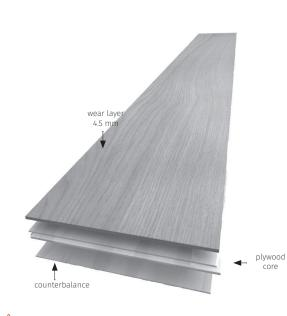
### DIVA 184 OR 223 / 15MM TONGUE & GROOVE

Engineered extra-wide single plank random lengths, plywood core, 4 bevels Made under the patent EN 13489



Species	Grade	Finishes	Lacquer	Oil	Bevel type		Item number	Photo in the catalogue 2022-2023 or on
DIVA 184								
	<b>authentic</b> (middle grade)	bois flotté					1014181	pages 10-11
	<b>authentic</b> (middle grade)	cuir		•			1014182	panaget.com
FRENCH	<b>authentic</b> (middle grade)	flanelle		•	4 bevels	33	1014183	panaget.com
OAK	<b>authentic</b> (middle grade)	rafia		•	4 bevets		1014184	pages 48-49
	<b>authentic</b> (middle grade)	topaze					1014180	panaget.com
	authentic (middle grade)	tufeau		•			1014185	page 37
Species	Grade	Finishes	Lacquer	Oil	Bevel type	Class of use	Item number	Photo in the catalogue
-	***************************************	***************************************	•					2022-2023 or on
DIVA 223								
	<b>authentic</b> (middle grade)	argile					1017303	panaget.com
FRENCH	authentic H (middle grade) bois flo	bois flotté			2 bevels	33	1016985	panaget.com
OAK	<b>authentic</b> (middle grade)	sable		۵	Z Devels	JJ	1017302	panaget.com

### 4.5 mm extra-thick wear layer for commercial use (class 33).



authentic

(middle grade)

topaze

CHARACTERISTICS	184	223
Lengths more details on pages 6 & 7	500 to 2000 mm	2000 mm
Width	184 mm	223 mm
Thickness	15	mm
Wear layer	4.	5 m
Core	plywood	birch plywood

1016986

PACKING	184	223
Weight / sqm	7.9 kg	10.9 kg
Sqm / pack	1.84	1.78
Pack / pallet	44	39
Sqm / pallet	80.96	69.42

**184:** 80% of the planks are 1 m long and over. 223: Minimum of three 2m long planks per pack. The  $4^{th}$  plank is either 700+1300mm or 1000+1000mm or 2000m.



pages 22-23



fully glue down using our special presto PM glue





### HERRINGBONE 90 OR 139 / TONGUE & GROOVE

Engineered single plank, herringbone pattern, 4 bevels Made under the patent EN 13489



Species	Grade	Finishes	Lacquer	Oil	Bevel type		Item number	Photo in the catalogue 2022-2023 or on
Herringbo	one 90							
	mixed classic/authentic	habano					1016742	panaget.com
	mixed classic/authentic	linen					1005924	page 72
FRENCH OAK	mixed classic/authentic	satin			4 bevels	23	1016745	panaget.com
OAK	mixed classic/authentic	topaze					1020644	panaget.com
	mixed classic/authentic	tufeau		•			1016743	panaget.com
Species	Grade - Surface aspects	Finishes	Lacquer	Oil	Bevel type	Class of use	Item number	Photo in the catalogue 2022-2023 or on
Herringbo	one 139				***************************************			
	authentic (middle grade)	bois flotté					1016617	page 73
	authentic (middle grade)	miel			4 bevels	31	1019172	panaget.com
	authentic (middle grade)	topaze					1016618	pages 74-75
FRENCH OAK	zenitude (rustic)	bois flotté			4 bevels	31	1019173	panaget.com
UAK	zenitude - origine	flanelle		•			1007655	panaget.com
	zenitude - origine	shabi chaux			4 with 2 aged	31	1015715	panaget.com
	zenitude - origine	tufeau		•			1007658	panaget.com
US walnu	t#	satin	)\(\text{\text{\text{\text{\text{\text{\text{\text{\text{\text{\text{\text{\text{\text{\text{\text{\text{\text{\text{\text{\text{\text{\text{\text{\text{\text{\text{\text{\text{\text{\text{\text{\text{\text{\text{\text{\text{\text{\text{\text{\text{\text{\text{\text{\text{\text{\text{\text{\text{\text{\text{\text{\text{\text{\text{\text{\text{\text{\text{\text{\text{\text{\text{\text{\text{\text{\text{\text{\text{\text{\text{\text{\text{\text{\text{\text{\text{\text{\text{\text{\text{\text{\text{\text{\text{\text{\text{\text{\text{\text{\text{\text{\text{\text{\text{\text{\text{\text{\text{\text{\text{\text{\text{\text{\text{\text{\text{\text{\text{\text{\text{\text{\text{\text{\text{\text{\text{\text{\text{\text{\text{\text{\text{\text{\text{\text{\text{\text{\text{\text{\text{\text{\text{\text{\text{\text{\text{\text{\text{\text{\text{\text{\text{\text{\text{\text{\text{\text{\text{\text{\text{\text{\text{\text{\text{\text{\text{\text{\text{\text{\text{\text{\text{\text{\text{\text{\text{\text{\text{\text{\text{\text{\text{\text{\text{\text{\text{\text{\text{\text{\tin}\text{\text{\text{\text{\text{\text{\text{\text{\text{\text{\text{\text{\text{\text{\text{\text{\text{\text{\text{\text{\text{\text{\text{\text{\text{\text{\text{\text{\text{\text{\text{\text{\text{\text{\text{\text{\text{\text{\text{\text{\text{\text{\text{\text{\text{\text{\text{\text{\text{\text{\text{\text{\text{\text{\text{\text{\text{\text{\text{\text{\text{\text{\text{\text{\text{\text{\text{\text{\text{\text{\text{\text{\text{\text{\text{\text{\text{\text{\text{\text{\text{\text{\text{\text{\text{\text{\text{\text{\text{\text{\text{\text{\text{\text{\text{\tetx{\text{\text{\text{\text{\text{\text{\text{\text{\text{\text{\text{\text{\text{\text{\text{\text{\text{\text{\text{\text{\text{\text{\text{\text{\text{\text{\text{\text{\text{\text{\text{\tetx{\text{\text{\texi}\text{\text{\texi}\text{\text{\text{\text{\ti}\text{\text{\text{\text{\text{\texi}\\\ \ti}\tittt{\text{\tex{\texi}\text{\text{\texi}\text{\text{\text{\text{\text{\tet		4 bevels	21	1019564	pages 76-77

<sup>\*</sup>US walnut is very sensitive to UV-light causing colour variations over the years. It should therefore not be laid in front of large windows.













Herringbone

English style

Brick effect

Ladder effect

CHARACTERISTICS	HB 90	HB 139 / Walnut
Length more details on pages 6 & 7	590 mm	800 mm
Width	90 mm	139 mm
Thickness	12 mm	14 mm / 13 mm
Wear layer	2.5 mm	3.4 mm / 2.5 mm
Core	HDF	plywood

Only Walnut Herringbone 139 is 13mm thick with a wear layer of 2.5mm.

PACKING	HB 90	HB 139 / Walnut
Weight / sqm	9.9 kg	7.4 kg
Sqm / pack	1.91	2.22 / 2.45
Pack / pallet	32	32
Sqm / pallet	61.12	71.04 / 78.40





- floating installation gluing T&G and using plastic DPM
- + Isol 20 or fully glue down using our special presto PM glue



- in 90, fully glue down using our special presto
- in 139, not compatible






### CHEVRON 90 OR 139 / 14MM TONGUE & GROOVE

Engineered single plank, chevron pattern, plywood core, 4 bevels Made under the patent EN 13489




Species	Grade	Finishes	Lacquer	Oil	Bevel type		Item number	Photo in the catalogue 2022-2023 or on
Chevron 90								
	classic (select)	satin			4 bevels	31	1005742	panaget.com
FRENCH	classic (select)	topaze			4 bevels	31	1005735	panaget.com
OAK	<b>authentic</b> (middle grade)	bois flotté			4 bevels	31	1019719	panaget.com
	zenitude (rustic	) tufeau		•	4 bevels	31	1019720	page 78
Species	Grade	Finishes	Lacquer	Oil	Bevel type		Item number	Photo in the catalogue 2022-2023 or on
			·		,,			
			·		,,			2022-2023 or on
	39 authentic	•••••	•		,,			2022-2023 or on
Chevron 13	authentic (middle grade) authentic	bois flotté	•				1019821	<b>2022-2023 or on</b> page 79

angle



Point-to-point length: Chevron 90: 589 mm Chevron 139: 789 mm

> **CHARACTERISTICS** 90 139 Lengths 500 mm 650 mm more details on pages 6 & 7 Point-to-point length 589 mm 789 mm Width 90 mm 139 mm Thickness 14 mm Wear layer 3.4 mm Core plywood





floating installation gluing T&G and using plastic DPM + Isol 20 - or fully glue down using our special presto PM glue





# CARMEN / 14MM TONGUE & GROOVE

A unique engineered hand-made marquetery panel format, plywood core, square edged Made under the patent EN 13489



Species	Grade	Finishes	Lacquer	Bevel type		Item number	Photo in the catalogue 2022-2023 or on
***************************************	classic (select)		×.	***************************************	***************************************	1005715	panaget.com
FRENCH OAK	classic (select)	satin n°2		square edged	31	1005714	panaget.com
	classic (select)	satin n°5				1005712	page 90
***************************************	***************************************						

You can border Carmen panels with **square edged** Diva 139 planks.

FRENCH OAK	classic (select)	satin		square edged	31	1005748	panaget.com
---------------	------------------	-------	--	--------------	----	---------	-------------

This parquet is hand-made and may not be perfectly centered.



CARMEN N°1 Merbau inlays




CARMEN N°2



CARMEN N°5

#### **CHARACTERISTICS**

Length more details on pages 6 and 7	392 mm
Width	392 mm
Thickness	14 mm
Wear layer	3.2 mm
Core	plywood



#### **PACKING**

	***************************************
Weight / sqm	10.8 kg
Sqm / pack	1.23 (8 tiles)
Pack / pallet	42
Sqm / pallet	51.66





- floating installation gluing T&G and using plastic DPM + Isol 20 - or fully glue down using our special presto PM glue (preferred)





# Sonate 90 or 140 / 14 mm tongue & groove

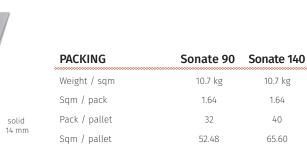
Solid single plank, 4 bevels Made under the patent EN 13226

Species	Grade	Finishes	Lacquer	Oil	Bevel type	Class of use	Item number		Photo in the catalogue 2022-2023 or on
Sonate 90									
	<b>authentic</b> (middle grade)	natural oil		•			1000026		panaget.com
FDENCH	<b>authentic</b> (middle grade)	satin			4 bevels	34	1000027		panaget.com
FRENCH OAK	authentic (middle grade)	topaze					1000028		page 21
	zenitude (rustic) bois flotté zenitude (rustic) miel				4 bevels	34	1007293		panaget.com
					4 Devets	J-	1020645	NEW	panaget.com
Species	Grade - Surface aspect:	s Finishes	Lacquer	Oil	Bevel type	Class of use	Item number		Photo in the catalogue 2022-2023 or on
Sonate 140	0								••••••
	classic (select)	topaze			4 bevels	34	1017918		panaget.com

Species	- Surface aspects	Finishes	Lacquer	Oil	Bevel type	Class of use	number	2022-2023 or on
Sonate 140	)							
	classic (select)	topaze			4 bevels	34	1017918	panaget.com
	<b>authentic</b> (middle grade)	natural oil		•			1000033	page 24
	<b>authentic</b> (middle grade)	saphir			4 bevels	34	1000031	panaget.com
EDENCH	authentic (middle grade)	topaze					1000034	panaget.com
FRENCH OAK	zenitude (rustic)	bois flotté					1007261	panaget.com
	zenitude (rustic)	café crème			4 bevels	34	1019819	panaget.com
	zenitude (rustic)	linen			4 Develo	54	1007268	panaget.com
	zenitude (rustic)	miel					1019820	page 28
	zenitude - origine	cuir			/ havels with 2 aged	2/	1006531	panaget.com
	zenitude - origine	sable		•	4 bevels with 2 aged	d 34	1017920	panaget.com



CHARACTERISTICS		Sonate 140
Length more details on pages 6 & 7		1300 mm 500 to 1300 mm
Width	90 mm	140 mm
Thickness	14 mm	14 mm
Wear layer	7 mm	7 mm







fully glue down using our special presto PM glue



10.7 kg

1.64

40

65.60

Sonate 140



# ULYSSE / 12MM TONGUE & GROOVE

Solid single plank boat deck Made under the patent EN 13226

	Species	Finishes	Oil	Bevel type	Class of use	Item number	Photo in the catalogue 2022-2023
-	Teak	pre-oiled#	<b>b</b>	square edged	22	1019688	page 78
K	Maintenance	natural oil in bottle		1 liter / 100	sprays	1001885	

\*After installation, apply a thin coat of Panaget natural maintenance oil.

#### Boat deck wood floors dedicated to bathrooms and wet areas.

Not compatible with stagnant water. Do not use inside the shower or outside the pool.

#### Ulysse teak, integrated black rubber



#### **CHARACTERISTICS**

Lengths 300 to 1200 mm Width 90 mm Thickness 12 mm Wear layer 4 mm

#### **PACKING**

00	000000000000000000000000000000000000000				
	Weight / sqm	8.4 kg			
	Sqm / pack	1.51			
	Pack / pallet	44			
	Sqm / pallet	66.44			





fully glue down using our special presto PM glue







# AGED FLOORING




The aged look of the Origine aspect is inspired by the raw, natural beauty of oak. The strips are chosen at the sawmill for their peculiarities (knots, cracks, colour variation...) developed over the oaks growth. Each strip is bevelled lengthwise using traditional aging techniques, brushed to highlight the uniqueness of the wood, and to give a simple, silky oil finish.

Species	Formats	Grade	Finishes	Oil	Bevel type	Class of use	Item number	Photo in the catalogue 2022-2023 or on
tongue	Diva 139/14	zenitude - origine	cuir	<b></b>	***************************************	>>>>>>>>>	1006522	pages 58-59
	tongue &	zenitude - origine	sable		2 aged bevels	31	1016633	panaget.com
	groove*	zenitude - origine	tufeau	•			1006521	panaget.com
		zenitude - origine	cuir	•			1006550	panaget.com
FRENCH	Diva 184/14 tongue &	zenitude - origine	sable	<b>♦</b> 2 aged beve	2 agod boyols	31	1016635	panaget.com
	groove*	zenitude - origine	tourbe	•	2 aged bevers	31	1006552	panaget.com
OAK		zenitude - origine	tufeau	•			1006551	pages 38-39
		zenitude - origine	flanelle	•			1007655	panaget.com
-	Herringbone 139*	zenitude - origine	shabi chaux	•	2 aged bevels	31	1015715	panaget.com
		zenitude - origine	tufeau	•	1007658	panaget.com		
	Sonate 140/14	zenitude - origine	cuir	•	/ with 2 agod	2/	1006531	panaget.com
	(solid)*	zenitude - origine	sable	•	4 with 2 aged	34	1017920	panaget.com

<sup>\*</sup> You can find the technical specification of the Zenitude-Origine collection here: Diva 139/14 on page 20 / Diva 184/14 on page 23 / Herringbone 139 on page 25 / Sonate 140 on page 28







# AGED FLOORING



When we say our flooring is aged, we actually mean it. The distinctive, rough-cut look of the Salvagio aspect is achieved by carefully selecting the boards in our workshops: they come in different thicknesses, completed with saw marks, discolorations, cracks and tannin marks. These natural features give a blend of elegance, character, and vintage appeal.

The planks are brushed to give a traditional look along with a silky oil finish.

Species	Formats	Grade	Finishes	Oil	Bevel type	Class of use	Item number	Photo in the catalogue 2022-2023
FRENCH	Diva 139/14	zenitude - salvagio	grey oil	<b>a</b>	2 bevels and		1014171	page 51
OAK	tongue & groove*	zenitude - salvagio	natural oil	•	sawing marks	31	1014172	page 25

<sup>\*</sup> You can find the technical specification of the Zenitude-Salvagio collection here: Diva 139/14 on page 20





Based on our advanced manufacturing expertise, we have accurately reproduced the faded appearance of aged flooring, as well as preserve... Shabi: a uniquely original reminder that time never stands still.

Species	Formats	Grade	Finishes	Oil	Bevel type	Class of use	Item number	Photo in the catalogue 2022-2023 or on
FRENCH	Alto 139x1210 12 click Unifit*	zenitude	shabi chaux	<b>a</b>	2 bevels	23	1017702	page 32
OAK	Herringbone 139*	zenitude - origine	shabi chaux	•	2 aged bevels	31	1015715	panaget.com

\* You can find the technical specification of the Shabi collection here: Alto 139x1210 on page 16 / Herringbone 139 on page 25







Get the job off to a good start with our laying accessories! You need the right information, the right tools and to be well-prepared.

To ensure wood floor is durable and stable, it needs to be laid under the right conditions.

	description	item number
***************************************	***************************************	
Laying kit	wedge spacers, pull bar, tapping block	1001864
Professional pull bar	2 kg	1001708
B3 trowel	4 x 4 mm notched, stainless steel	1001870

	description	item number	
ISOL 20 -	roll of 25 sqm		
for underfloor heating	thickness 2 mm	1001662	
ISOL 30 -	roll of 15 sqm integrated damp proof membrane (200 $\mu)$	1001661	
for sound insulation	thickness 3 mm	1001661	
ISOL 40 - for wood floor	roll of 15 sqm (1 m x 15 m)	101/106	
to fully glue down	thickness 2 mm	1014106	

			consumption	item number
000000000000000000000000000000000000000		************************************		
PRESTO BIB		sold per unit	10 to 15 sqm / bottle	1001658
PRESTO GUN		sold per unit	12 to 15 ml / unit 310 ml cartridge	1001656
Compulsory for reversible PRESTO	PRESTO	7,5 kg packet	ctick down 12 kg / cam	1017921
underfloor PM# heating system		2 packets / bucket = 15 kg	stick down: 1.2 kg / sqm —	1017922
Spatula		4 x 4 - B3 trowel -	- wood handle - steel blade	1001870

"Remember to order the 4x4 spatula - B3 trowel for wood flooring to apply our presto PM glue.



Enhance your room with our finishing accessories! The accessories you choose can be almost as important as the type of wood floor you go for. The right finishing can really make a difference to perfect your room.

#### dimensions mm quantity sold only \*Also suitable for the finishes mentioned item number per pack# hxLxt argile (topia) 78 x 2200 x 14 1016625 tourbe (cuivre) 1002064 bois flotté 1020395 NEW 1020399 café crème cuir 1020401 80 x 2200 x 14 Subject to 1020400 grey availabilty NEW NEW 6 / pack 1020398 sable Per complete topaze 1020394 pack only tufeau 1020390 \*dark brown (fauve, walnut) 1002079 1002080 \*saphir (chaux, white oil) 1001950 80 x 2200 x 13 \*satin (opale, natural oil, miel) 1002083 beech 1002049 \*red exo (teak) 1002001 6 / pack 100 100 x 2200 x 13 Per complete 1002061 pack only 58 x 2200 x 13 1014190 6 / pack Per complete pack only 80 x 2200 x 13 1001991 6 / pack 80 x 2200 x 14 80 veneered (squared skirting board) Per complete 1020389 mm NEW pack only 12 to 15 ml / PRESTO GUN 1001656 sold per unit

For a perfect harmony with our oiled wood floors, choose the unfinished skirting board and then use our stained oil bottles (see page 37) or choose the white skirting board ready to paint.

Remember to order the Presto Gun glue (cf. page 32) to glue your skirtings boards.

unit 310 ml cartridge



# FINISHING










		dimensions mm h x l x L	quantity sold only per pack	item number
Wood veneered	unfinished French oak		6 / pack	1001958
quadrant	satin lacquer French oak	— 12 x 12 x 2200	Per complete pack only	1001959
Wood veneered	unfinished French oak	— 12 x 17 x 2200	6 / pack	1001956
scotia	satin lacquer French oak	12 X 17 X 2200	Per complete pack only	1001957
Wood veneered	unfinished French oak	- 25 x 14 x 2150	10 / pack	1014008
stair nosing	satin lacquer French oak	23 X 14 X 2130	10 / pack	1001669
Radiator collar	satin lacquer French oak	Ø 18	per unit	1001643
Wood veneered flat profile	unfinished French oak	4 x 30 x 2200	6 / pack Per complete pack only	1001955
Wood veneered corner profile	unfinished French oak	25 x 25 x 2200	6 / pack Per complete pack only	1001954





doorsill







		dimensions mm h x l x L	quantity sold only per pack	item number
	dark brown (fauve, walnut)			1001976
	unfinished			1001979
	café crème			1020648
	linen (bois flotté, sable)	16 x 54 x 930		1001977
	saphir (white oil, shabi chaux)			1001972
	satin (opale, natural oil, miel)			1001980
	topaze		10 / pack	1001978
	tourbe (cuivre)		(or per unit if	1001973
	unfinished	- 16 x 54 x 2150	purchased with	1001968
	linen (bois flotté, sable)		wood flooring)	1014193
	satin (opale, natural oil, miel)			1014191
	topaze			1014192
	argile	22 x 47 x 900		1016624
	flanelle	22 A 4/ A 700		1001983
	beech	22 x 50 x 1000		1001911
Others species	teak	22 A JU A 1000		1001914

Use the unfinished version plus our oil bottles to match our oiled floors (see page 35).



### MAINTENANCE PRODUCTS

Look after your wood flooring!

There's nothing difficult about maintaining a Panaget wood flooring.

All you have to do is take into account its finish (lacquered or oiled) and the way it is used.

### Lacquered wood flooring maintenance

		quantity	use	item number
	for matt wood flooring	1 liter		1001886
Renovator	for satin wood flooring	i titer	1 liter / 50 sqm / coat	1001887
Cleaner for lacquered wood flooring		1 liter	1 liter / 250 sqm to be diluted with water	1001888
Protect + suitable for kitchens	for matt wood flooring	2,75 liters	12 sqm / liter /coat ———	1020646

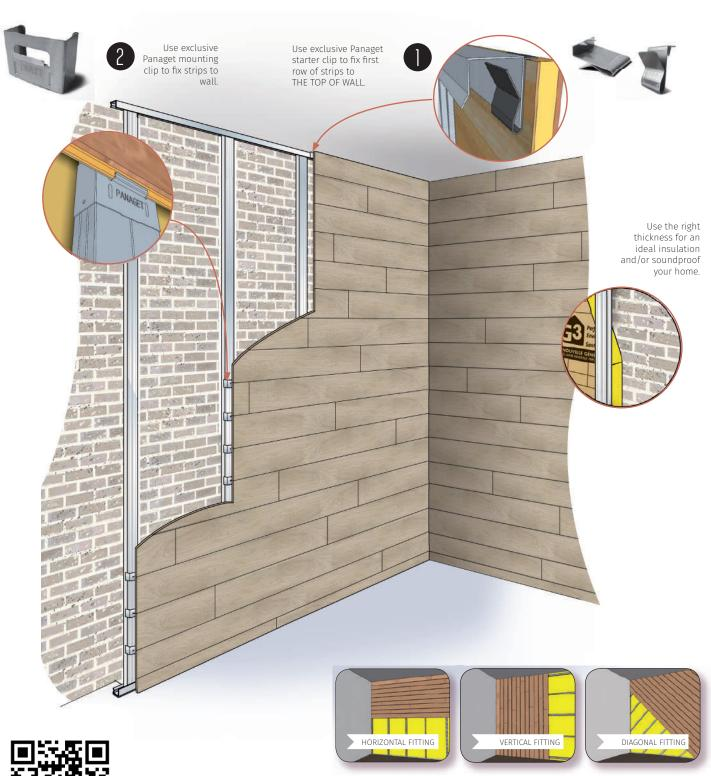
		quantity	use	item number
Care	natural oil bottle	·····	1 liter / 100 sqm when sprayed	1001885
	soap	1 liter	1 liter / 400 sqm dilution to 10%	1001883
	bois flotté oil			1001897
	cabane, grey oil			1013642
	cabane, green oil	_		1013641
	cendre oil			1016596
	chaux oil	-	ready-to-use	1001891
	cuir oil		10 sqm/ bottle to	1001893
	flanelle oil	250 ml	renovate oiled floors	1001892
	grey oil	=	or	1001901
	natural oil			1001903
	rafia oil		15 linear meter / bottle for staining	1001900
	tourbe oil		, and the second	1001898
	tufeau oil			1001896
	white oil	-		1001902



After installing the floor, apply a thin coat of Panaget's natural maintenance oil across the entire surface, regardless of the colour of the wood.



### THE PANAGET WALL COVERINGS REVOLUTION



SCAN THE CODE to see picture of the whole range!

MADE-TO-MEASURE DECORATION: GIVE YOUR IMAGINATION FREE REIN.

Coordinate your floor and your walls thanks to our wide collection of wood flooring..



# WALL PANELLING - CONCEPT BOIS MURAL

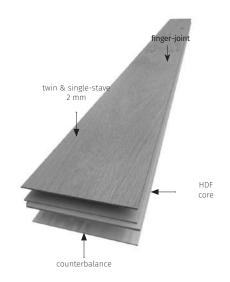
A simple system to fix wall panelling on a metal frame system (such as F530 or S47) or can be also installed using traditional brackets



Format	Species	Finishes	Oil	Profil type	Item number	Photo in the catalogue 2022-2023 or on
Bois mura	l FRENCH OAK	brut de récup	unfinished	2.5 mm straight ship-lap profile	1018613	page 93
duo 141	FRENCH OAK	cabane, grey	<b>•</b>	2.5 mm straight simp-tap profite	1013614	page 97
		bois flotté	•	2.5 mm ship-lap profile	1001184	page 94
		brushed unfinished	unfinished	2.5 mm straight ship-lap profile	1019825	panaget.com
D - ! -		brut de récup	unfinished	2.5 mm straight ship-lap profile	1016356	panaget.com
Bois mural 141	FRENCH OAK	cabane, green			1001179	page 98
murat 141		rafia		OF mm chin lan profile	1001183	page 96
		tufeau		2.5 mm ship-lap profile	1001182	page 95
		white oil			1001186	panaget.com

Mounting accessories	Packaging	Use	Item number	
Starter clips	box of 10		1001665	
Mounting clips	box of 100	20 clips / sqm	1001666	

Finishing accessories		Dimensions	Quantity sold only per pack	Item number
Unfinished veneered oak qua	drant	12 x 12 x 2200 mm		1001958
Unfinished veneered oak scot	ia	12 x 17 x 2200 mm	Č III	1001956
Unfinished veneered oak flat	profile	4 x 30 x 2200 mm	6 / pack	1001955
Unfinished veneered oak corne	r profile	25 x 25 x 2200 mm		1001954
	cabane, green oil 1013641  cabane, green oil ready-to-use	1013642		
		1013641		
Bottles to stain	white oil	250	ready-to-use	1001902
your accessories	bois flotté oil	250 ml	15 linear meter /bottle for	1001897
	rafia oil		staining	1001900
	tufeau oil			1001896



### **CHARACTERISTICS**

Length 2005 mm, twin & single-stave Width 141 mm Thickness 10 mm Tongue & groove on 4 edges.

### **PACKING**

***************************************	***************************************
Weight / sqm	8.1 kg
Sqm / pack	1.98 (7 planks)
Pack / pallet	30
Sqm / pallet	59.40





## CLASSES OF USE

Introduction: classes of use are French standards, provided here for information purposes for countries other than France. In the specification tables, you have seen a class of use number for each type of wood flooring. This indicator involves its restoration and depends on the standard XPB53669. The tables below will help you understand what they mean. You can find the full European class on the internet.

Class of use	Description	Recommended use
		Domestic use
	areas with low or occasional footfall	rooms and corridors in a house with no access to outside
	areas with average footfall	living rooms with no outdoors access to outside and apartment entrance halls
	areas with high traffic	rooms with outdoors access or used for professional business purposes
		Commercial use
	areas with low or occasional footfall	single offices or hotel rooms
	areas with average footfall	libraries, churches and other places of worship, boutiques upstairs or with no direct access to outside, conference rooms
	areas with high traffic	airport lounges, boutiques with direct access to outside, nightclubs excluding actual dancefloors, lecture halls, auditoriums, reception halls upstairs, department stores upstairs, open-plan offices, stairs, IT offices, archives
	areas with very high traffic	multifunctional rooms, classrooms with direct access to outside, company restaurants, museums, public meeting rooms, pharmacies, publishing houses, tobacco shops, reception halls on the ground floor, large cafeterias, airport terminals

NB: The classes of use apply to products after sanding and machining and before surface treatment.

This standard does not apply to the maintenance of the appearance of the product pertaining to:

- the nature of the wood flooring,
- the quality of the surface protection (lacquered or oiled),
- the protection measures applied (sufficient mats at entrances, special protection under furniture and chairs),
- the adaptation of the finished wood flooring to meet the specific requirements of the location (intrinsic durability requirements but also appearance-related
- or sometimes the adaptation of occupants' way of life to the requirements of the wood flooring in order to allow an appearance-related requirement to be met (ban on heels that make a dent),
- routine care and maintenance carried out,
- restoration work carried out while the floor is being laid.

The UPEC (wear/punching stress/water/chemicals) classes, introduced by CSTB (the French Scientific and Technical Centre for Building), also define the classification of materials. In our case, they are not used because of potential restoration work on the wood flooring. As a guideline, for wood flooring with a wear layer of less than 4.5 mm, the classification would be U2P2E1C0.

Species hardness class		thickness ≥ 2.5 mm	thickness ≥ 3.2 mm	thickness ≥ 4.5 mm	thickness ≥ 7 mm
Walnut B: semi-hard wood		21	22	23	31
French oak Maple Beech	C: hard wood	23	31	33	34
	oonding range of et wood flooring	Orféo click 11 mm Diva 90 click 12 mm Alto 139 click 12 mm Alto 184 click 12 mm Diva 139 click 12 mm Diva 184 click 12 mm Singleplank click 12 mm Herringbone 90	Orféo click 14 mm Diva 139 T&G 14 mm Diva 139 click 14 mm Diva 184 T&G 14 mm Carmen Herringbone 139 Chevron 90 & 139 Ulysse 90	Diva 184 T&G 15 mm Diva 223 T&G 15 mm	Sonate 90 & 140



## PRACTICAL ADVICE

#### COLOURS - NATURAL VARIATION

Each plank is unique thanks to the random natural variations in colour, size, knots and grain: it simply isn't possible to make each one identical. So when you install your floor, you should position the planks in a way that takes into account these features and your own personal taste

Whether it is light or dark, the colour of your floor will change over time. Ultraviolet rays will change the shade of new wood, and if you move a carpet or a furniture, you will notice that the floor underneath is lighter than the surrounding area, though it will take on the colour of the surrounding wood after a few weeks. Walnut wood tends to be particularly affected by this phenomenon.

Wood naturally expands and contracts with changes of temperature and humidity – for example, when your heating system is switched on and off. Don't forget about the expansion gap. Beech and Maple wood floors will contract more than other types of wood. The drying effect caused by heating systems can cause greater shrinkage between the boards.

### What is the expansion gap?

This is the free space that needs to be left around the edge of a room, pipes, the bottom of door frames and generally any other fixed point to enable the wood to expand. The expansion gap should be 1.5 mm for every linear metre of wood flooring installed with a minimum gap of 8 mm. Make a 1 cm-deep notch at the bottom of any wooden frames.

#### OPTIMAL CONDITIONS FOR WOODEN FLOORS

It is important to maintain humidity levels between 40% and 60% and a temperature of at least 15°C when installing the floor and throughout its lifetime. This enhances floor hold and ensures your comfort as well. You should monitor or regulate these levels by using a humidifier or dehumidifier, or by using certain plants. For example, Boston ferns help increase humidity levels whilst cactuses decrease them. These steps help ensure the floor remains even and prevent the wood from buckling or wearing.

If the heating and ventilation are switched off for long periods, for example, in a second home that is often unoccupied, this may cause the floor to warp. This might also happen when the floor is exposed to high temperatures for long periods, such as flooring beside a bay window or in a conservatory.

#### STORAGE

All premises need to adhere to the conditions specified above. Wood flooring delivered in its original packaging needs to be stored in the rooms where it will be installed or in a clean, dry and sheltered place, away from condensation and rising damp. Wood floor should be protected from the sun and never stored on the floor with underfloor heating switched on or on a still-drying subfloor. You should not open the packs of wooden flooring until the day you plan to install it.

#### PREPARING THE SITE

Wood floor should only be installed if the following conditions have been met:

- 1 The windows have already been fitted and the rooms where the floor will be installed meet the specifications detailed above.
- 2 In a new building, the floor needs to be installed AFTER work on the walls, including painting, wallpapering and mineral rendering, is completed, and the walls themselves are dry.
- 3 The watertightness of sanitary and heating installations has been checked.
- 4 The temperature of the premises has to be above 15°C, and the area has to be well ventilated. Taking into account the humidity level to which the flooring is exposed over time, the flooring should not be installed unless the humidity is between 40% and 60%. If this is not the case, all possible measures needs to be taken to achieve this level, for example, by heating up the rooms or using a dehumidifier. The humidity level relative to the air (40% to 60%) needs to be constantly maintained.
- 5 Any risk of a rise in the humidity level of the premises during and after installation needs to be prevented.

#### SUBFLOOR

The subfloor should comply with the following requirements:

#### 1 - Subfloor humidity:

- Traditional screed: 3% when depth is 4 cm or more.
- Low-temperature underfloor heating: 1.5%.
- Anhydrite (calcium sulphate-based liquid flow screed) screed: 0.5% throughout.
- Wooden subfloor, floorboard subfloor or wood-based panels: 12% measured with the detection pins of a moisture meter.

The subfloor needs to be completely watertight. When flooring is installed directly onto a solid earth base, a damp-proof membrane should be placed underneath. As a guide, you should allow at least 10 days drying time per cm of screed thickness. This period should be increased by 50% in wet weather.

#### 2 - Levelling tolerances

An uneven screed is only acceptable within the following tolerances:

- rise of 5 mm maximum over 2 m.
- rise of 1 mm maximum over 20 cm.

If these conditions are not met, you need to use a levelling compound. Never use glue to compensate for irregularities in the subfloor.

#### MAINTAINING WOOD FLOOR HUMIDITY LEVELS

It is vital that the humidity levels of engineered and solid-wood floors are maintained at every stage, including once installation is completed. The planks are made from wood that has been dried for six to eight weeks until a humidity level of around 9% for solid wood and 7% for engineered wood is obtained. This humidity level needs to be constantly maintained.

#### QUALITY

Our wood floors are subject to continuous and strict quality controls. When unpacking the planks, if you notice any defects or anomalies that may negatively impact the floor's appearance when installed, we advise you to IMMEDIATELY halt the process and contact your retailer. We cannot be held responsible if you fail to respect one or more of these recommendations.

#### VARIABLE LENGTHS

The majority of planks from our ranges are delivered in packs of random lengths. We recommend to open several packs when installing the floor in order to mix and match different lengths and hues.

#### IMPORTANT INFORMATION

For glued installation: glue should be spread across the entire surface of the wooden floor when sticking it down. We do not guarantee beaded application. Bead adhesive is not suitable for use on underfloor heating/cooling systems. Bead adhesive is only suitable for glueing tongue-and-groove wood floor to the floor in an English or brick bond installation.

For floating installation: subfloors with a thickness of more than 3 mm (excluding fibreboard panels) or those that are highly compressible should be avoided. For this reason, you cannot install the floor on top of carpet.

### THE GOLDEN RULES

The inherent nature of wood means a certain number of precautions need to be taken during each stage of floor installation: before, during and after installing the floor. They are outlined above, and can also be found on each package (floor installation guide with images on the back) as well as in the official DTU 51-2 "Glued Wood Floors" and 51-11 "Floating Wood Floors" guidelines. All of the documents related to your product (technical specification sheets, maintenance instructions, etc.) as well as practical information and advice on installing floors can be found on our website: www.panaget.com

For further technical information, get it with us via phone or our website.

39



# INSTALLATION ON LOW-TEMPERATURE UNDERFLOOR HEATING

Underfloor heating and cooling systems require special precautions in addition to those on the previous page

Before you start working, check with your retailer that the flooring is compatible with your system. We do not recommend using jatoba, or maple species in such situations, and the heat resistance of floor coverings and any intermediate layers (such as acoustic underlays) should not exceed 0.15 W/m²K.

Subject to these conditions, the surface temperature of finished floors should not exceed 28°C (82°F).

We advise against using carpets and low-lying furniture, as they can significantly affect the system's performance.

You must comply with all provisions of DTU 65.14, "Installation of hot-water floor heating."


This type of system allows the floor to be floated with an underlay. If you glue-down the full surface, you must use Presto PM glue.

#### Main installation requirements:

- The thickness of the covering layer on top of the heating system needs to be at least
- The water temperature should not exceed 40°C (104°F)
- The heat output should not exceed 95 W/m2.
- The system needs to be carefully regulated, particularly when it is switched on for the first time, but also throughout its working life, to ensure this temperature is not exceeded.

#### Starting up the system:

- The subfloor will already have dried naturally, but the room also needs to be preheated for at least three weeks before the flooring is installed, regardless of the time of year.
- Turn off the heating 48 hours before installing the wooden floor.
- Then switch it back on no sooner than a week after you have finished installation, increasing it by 5°C (41°F) per day until it reaches the right temperature.



- 1 Manifold
- 2 Floor covering
- 3 Floating with underlay or fully glued 8 Coreing slab
- 4 Floating screed
- 5 Cross-linked polyethylene
- 6 Isolant
- 7 Mortar bed if necessary
- 9 Edge band with sealing skirt
  - 10 Skirting board

Heated floors with electric cables buried in concrete must comply with NF C 32-330, and be installed in accordance with NF P 52-302 (formerly DTU 65-7).

Electric underfloor heating consisting of a heating cable covered with a screed or slab must comply with CPT Electric underfloor heating (CSB 3606).

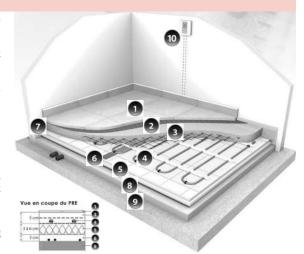
The system also allows the floor to be floated with an underlay. If you glue-down the full surface, you must use Presto PM glue.

#### Main laying requirements:

- The covering layer above the heating elements should be at least 5cm thick.
- The heat output should not exceed 95 W/m<sup>2</sup>.
- The temperature needs to be carefully regulated, particularly when the system is switched on for the first time, but also throughout its working life, to ensure that it does not rise too quickly.

### Starting up the system:

- Electric radiant systems need to be started for the first time by an electric heating
- The subfloor will already have dried naturally, but the room also needs to be preheated for at least three weeks before the flooring is installed, regardless of the time of year.
- Turn off the heating for 48 hours before installing the floor.
- Then switch it back no sooner than a week after you have finished installation, increasing it by 5°C (41°F) per day until it reaches the right temperature.



- 1 Floor covering
- 2 Floating with underlay or
- 3 Floating screed
- 4 Heating cable
- 5 Insulation
- 6 Adhesive
- 7 Edge strip
- 8 Mortar bed if necessary
- 9 Coreing slab
- 10 Room thermostat

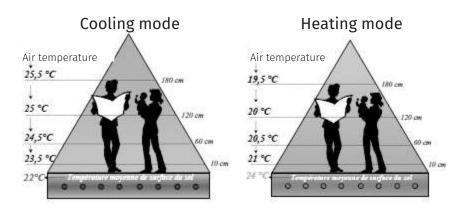


# LAYING ON A REVERSIBLE FLOOR HEATING/COOLING SYSTEM

You must glue the full surface to the floor using a PM glue and without an underlay (see glueing, page 39), and you must also comply with DTU 65.14, "Installation of hot-water heated floors" and CPT "Low-temperature water-heated floors" (CSTB 3164).

#### Main installation requirements:

- The system must ensure that heat is evenly distributed across the surface.
- Fluid temperatures must be controlled by automatic probes to prevent underfloor condensation.
- The circuit must limit the fluid output temperature to between 18 and 22°C depending on the geographical region (see table below). The system installer must comply with this requirement.
- Heat emissions must not exceed 95 W/sqm.
- In summer, indivitwin room thermostats should not be set below 22°C. The cooling system will not switch on until the ambient temperature is 25°C or less.



#### Starting up the system:

- The subfloor will already have dried naturally, but the room must also be preheated for at least three weeks before the flooring is installed, regardless of the time of year.
- You should then switch off the heating 48 hours before installing the flooring, and switch it back on three days after you have finished doing so. Then increase it by 5°C per day until it reaches the right temperature.



# FITTING INSTRUCTIONS

## LAYING INSTRUCTIONS FOR PANAGET WOOD FLOORS

Wondering how to install your wood flooring? Looking for advice to choose your floor and get maintenance recommandations?

Visit our tips page on www.panaget.com and watch our videos.

Panaget floors won't have any secrets for you!





### **SCAN THE CODE**

to watch our videos or join us on the Panaget Parquet Youtube channel.





## Floating installation, click Unifit

Easy and fast, this click is also compatible with the Just1clic! Suitable for most supports.

----> Singleplank 139, Alto 139x1210 and Alto 139-184x2010







## Floating installation, 2beclick

Easy and ultra-fast this new generation click! Suitable for most supports.

----> Orféo 139 / Diva 90, 139 and 184





## Floating glued installation

Assembly by gluing tongue and groove. For engineered planks.

----> Diva 139, 184 and 223 / Carmen / Herringbone / Chevron







### **Glue-down installation**

Required for wet rooms, reversible heated floors, all solids and large trays. Wanted for sound comfort.

----> Sonate / Ulysse





## **Installation of Concept Bois Mural**

Panaget's ingenious patented installation technology. This new wall cladding in oak or walnut lets you change the whole look of a room in a few minutes.





# DISCOVER THE PANAGET RANGE

Various communication tools are available to discover our range: the website www.panaget.com, the catalogue 2022-2023 as well as brochures highlighting our new products or specific ranges. You can also use **IMAGINE BY PANAGET**, the Panaget **visualizer**.

## Since **December 2020**, use **IMAGINE BY PANAGET!**

### What is it?

A tool accessible from your smartphone, tablet or computer allowing you to visualize your interior with Panaget wood flooring.

Take a picture of your interior and choose the Panaget wood floor you like!

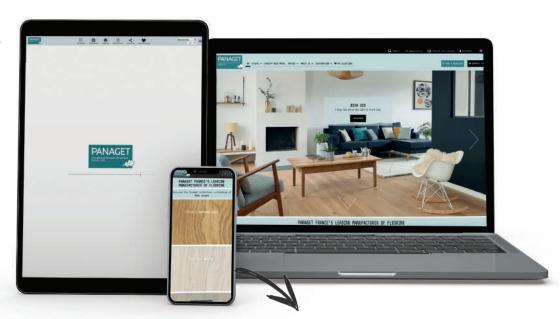






Downloadable 2022-2023 catalog online: Discover and share it by mail or on social networks directly from our page.









follow us!



More than 177 references sorted by color! Access each product and technical sheet.



# Wood Floors Maintenance

State-of-the-art finishing techniques ensure more and more efficient protection against everyday wear and tear, such as scratches and stains. However, it is still important to protect and clean your wood floor to ensure it retains its original appearance over the years.

For maximum durability, your Panaget flooring should only be subject to normal levels of wear and tear and should be properly maintained. This means taking precautions against damage caused by abrasive particules such as sand and gravel, as well as chair and table legs and castors on the bottom of armchairs, TV stands, etc. How long your floor lasts will depend on how well you look after it.

Steam cleaners and warm or lukewarm water should not be used to clean wood floors.

#### Protection and prevention:

Various problems can result from specific forms of use and lead to unsightly damage to the wood floor.

Wood floor maintenance starts with the use of a rug at the doorway to the room as well as an absorbent doormat to capture any abrasive particles (sand, gravel, etc.).

Make sure to avoid any risk of unnecessary wear caused by unsuitable castors on pieces of furniture:

- Replace narrow plastic castors with wider rubber versions.
- If possible, place a rug or a translucent protection sheet under any armchairs or moveable furniture
- Cushion the bottom of tables and chairs with felt glides.

Don't forget that wood is a natural material and however hard it is, it can still be dented (by walking on it in high heels, for example).

#### Maintaining the humidity levels of wood floors:

To enhance floor hold and ensure your comfort, relative humidity should be kept between 40% and 60%, with an ambient temperature of 15°C (59°F).





# Wood Floors Maintenance





#### Maintenance:

- Dust the floor on a daily basis using a vacuum cleaner.
- In case of stains or ring marks, mop the floor with a wrung-out microfibre floor cloth, then dry it with kitchen roll. Cold water should always be used to clean the floors, no more than once a month. Use a neutral cleaning product (cf. page 35) if necessary, but avoid using any abrasive products or those containing silicone.
- For brushed wood floors, we recommend occasional cleaning with a soft nylon brush, brushing in the same direction as the woodgrain.

#### **Protection:**

Following your own assessment of lacquer wear and tear, a protective matt, satin or metallic protective coating (Metalisant) can be applied to restore the original appearance of the lacquer. Make sure to vacuum up any dirt before applying a metallic coating and follow directions for use.



Panaget's oiled finish is an impregnation oil that helps conserve the wood's natural appearance. The formula offers effective and long-lasting protection against stains and marks. To ensure your wood floor keeps its appearance over the years, it is very important to carry out the appropriate maintenance and follow the instructions below. Please note that certain cleaning products may contain wax or other unsuitable substances that can damage the surface of the wood. For this reason, we recommend using Panaget products.

After installing the floor, apply a thin coat of Panaget's natural maintenance oil across the entire surface, regardless of the colour of the wood.

### Monthly maintenance:

- Oiled wood floors should be regularly dusted (with a broom or vacuum cleaner).
- To get rid of stubborn stains, use Panaget's natural soap.
- Always use cleaning tools that have been well wrung out and are not dripping (microfibre or sponge mops).
- Wood floors should only be cleaned with cold water.

### <u>Annual maintenance once or twice a year, depending on traffic:</u>

Ensure the wood floor is clean and free of dust, then:

Apply Panaget maintenance oil, and wipe with a clean, dry cotton cloth, until full penetration of the oil.

Simple and sensible, regular maintenance regenerates the protective coating and preserves the natural, warm appearance of oiled wood floor.

Whichever finish you choose, caring for your wooden floor is extremely simple: all you need to do is regularly dust it with a damp cloth to remove soiling. Oiled wood floor calls for a little more care, for which reason we recommend treating it with a coat of maintenance oil regularly to ensure it keeps its shine.

Partial renovation can be carried out in areas where there is particular damage (cigarette burns, impacts, deep scratches, etc.). Lightly take the gloss off the area using steel wool or sandpaper, until the damage has been removed.

In a container, mix the Panaget repair oil for at least three minutes, to ensure a fully consistent substance.

Use this mixture to reimpregnate the zone with a small brush or cloth in successive thin coats, until the touch-up cannot be seen.

The drying times for two-component Panaget repair oil are as follows:

Time required before recovering: 8 hours

Definitive curing: up to 6 days



## DISPLAYS TO COMBINE ACCORDING TO YOUR DESIRES...







## PREFER OUR ARRANGEMENTS EXPOZ'XS...

compositions comprising from 2 to 4 displays for the presentation of 16 to 34 samples.





Panaget can provide you with this display system for showcasing its references.

Purposefully designed to be versatile yet very understated withsome smart finishes, it can easily slot into any showroom to advertise the Panaget brand.

The display system goes hand in hand with our catalogue and website, showcasing Panaget wood flooring and wall panellings in their best light and helping you boost sales.

Our display system, designed perfectly to sit on its own, can also be doubled up to form coherent, smart-looking units.





L-shaped display system >

14 sqm

Linear display system >

6.80 m long







U-shaped display system >

14.5 sqm

Two-sided, back-to-back display system > 8 sqm

A set of our 72 standard products, mirroring exactly what can be found in our catalogue and on our website, to give customers a better overview of our entire range.



# OUR 30 YEARS GUARANTEE

#### 30-year contractual guarantee regarding the manufacturing of the wood flooring and wall panelling (excluding surface condition):

Thank you for choosing a high-quality product made in France. The manufacturing of our wood flooring and wall panelling is contractually guaranteed for 30 years, in line with normal usage of said

This 30-year contractual guarantee shall take effect on the date that appears on the invoice or proof of purchase, which should be kept with the corresponding 30-year guarantee certificate, with the batch number inscribed under the strips or on the inspection stamp.

#### Legal guarantees:

Independently of the contractual guarantee, our products are guaranteed against any lack of confomity and hidden defects, under the conditions set out in Articles L 211-4 et seq. of the French Consumer Code and Articles 1641 to 1649 of the French Civil Code.

#### [Article L. 211-4 of the Consumer Code

The seller must supply a product that complies with the contract, and is liable for any defects existing when it is delivered or resulting from packaging or assembly or installation instructions for which it is directly or indirectly responsible under the contract.]

#### [Article L.211-5 of the Consumer Code

To comply with the contract, the product must:

1: be suitable for the use one would normally expect of such an item and, if appropriate,

- comply with the seller's description and be of the same quality as any sample or model presented to the buyer;
- be of a quality which the buyer could justifiably expect given public statements made by the seller, the manufacturer or its agent, particularly in terms of advertizing and labelling, or:

#### 2: Have the agreed characteristics and be suitable for any specific use required by the purchaser and notified to and accepted by the seller.

#### [Article L217-12 of the Consumer Code

he right to take action concerning any lack of conformity shall lapse two years after the item is handed over.]

#### [Article L217-16 of the Consumer Code

Where the purchaser asks the seller, during the validity of the commercial guarantee that was granted to it when an item of moveable property was purchased or repaired, for restoration covered by the guarantee, any period lasting at least seven days during which the goods are out of use shall be added to the remaining duration of the guarantee.

That period shall start to run as soon as the purchaser requests intervention or makes the item in question available for repair if that is later than when the request for intervention was made.]

The seller shall be liable for any hidden defects in an item sold that render it unsuitable for its intended use, or reduce its usefulness such that the buyer would not have acquired it, or would have paid a lower price, if they had known about it.]

#### [Article 1648, paragraph 1 of the Civil Code

The buyer must claim for hidden defects within two years of discovering them.]

#### Panaget shall not apply said contractual or legal guarantees:

- to downgraded or clearance Goods (Ecofloor and Utility grades);
- goods not paid for in full:
- to apparent defects not notified before or during the laving of the relevant Goods:
- to damage that is deliberate or caused by fair wear and tear, negligence, incorrect storage, an accidental act, an unplanned event or a case of force majeure;
- to goods not laid, used or stored in compliance with the recommendations contained in the corresponding User Guide or printed on the packaging or in our technical list;
- in the event of inadequate maintenance:
- in the event of a difference in appearance compared with that of samples which have not undergone the same exposure to UV radiation (patina);
- in the case of laying in rooms where water is in regular use (bathrooms, kitchens, etc.) unless the wood flooring or wall panelling is designed specifically for this purpose;
- if the product is installed in locations subject to significant changes in humidity, such as saunas, steam rooms and swimming pools;
- to defects related to failure to comply with the climatic conditions laid down and which would have been avoided if the humidity of the air had been regulated by the use of a humidifier or a dehumidifier and appropriate ventilation;
- if the product has been modified and/or repaired by you or a non-approved third party, with the exception of minor repairs carried out as part of the maintenance process:
- to wear due to penetration (stiletto heels, etc.) of the wood and damage to the finish (lacquer, oil, colour, etc.) related to the use of the room

Furthermore, said guarantees are limited to replacing defective Goods by supplying identical or similar goods and excludes the costs of lifting a laid floor, laying another floor and any damages and

#### A reminder of certain installation/laying, usage and maintenance recommendations:

- The goods must be installed and laid in a way which meets all the implementation and humidity conditions as set out in our recommendations included with the Goods in question and in accordance with the implementation DTUs (French building regulations).
- The conditions required for installation in a Public-Access Building (PAB) must be known and fulfilled at the time of purchase.
- Maintenance must be carried out with the appropriate products.
- It is the purchaser's responsibility to maintain the ambient air in its premises at between 40% and 65% humidity and, where applicable, to regulate it using a humidifier or dehumidifier.
- Laying wood flooring or wall panelling in rooms where water is in regular use (bathrooms, kitchens, etc.) requires the use of an appropriate product (Ulysse) and/or requires measures to be put in place in order to prevent any risk for said wood flooring or wood panelling.
- The product must not be installed in wet areas such as shower travs and swimming pools
- Wood flooring guaranteed for laying on floors with "low temperature" underfloor heating and/or for laying on floors with underfloor heating and cooling must be laid in accordance with the recommendations indicated in our current technical list or on the website.

- If you encounter a problem, please stop installing our wood flooring or wall panelling immediately and consult us. If you wish to claim under the 30-year guarantee, please inform us by sending the corresponding guarantee certificate and the purchase invoice by registered mail with delivery confirmation, quoting the number on the back of the strips or the inspection stamp
- We may wish to inspect the defective product onsite.
- If we carry out an inspection and find that your claim is justified, our liability is limited to replacement of the defective product with an identical or similar one, and excludes the costs of lifting a laid floor, laving another floor and any damages and interest.
- If we repair the product under the guarantees mentioned above, and you are unable to use the product for seven days or more as a result, the remaining guarantee period will be extended by the same amount of time (Article L. 211-16 of the Consumer Code).

Our floor and wall coverings are made with a great deal of care and professional expertise, and this 30-year guarantee represents our commitment to your satisfaction.



# GENERAL TERMS OF SALE

#### 1 - GENERAL PROVISIONS

These terms and conditions are written in French in their original version, which alone shall be deemed authentic (middle grade) and shall take precedence over any other version translated into a foreign language. These general terms and conditions shall apply in full to all sales of Goods (wood block flooring and accessories) made

by Panaget to professional Clients starting on 01/01/2022. They are the fundamental and determining conditions and shall take precedence over any general conditions of purchase and any other documents issued by the Client, whatever the terms. Furthermore, any order sent to Panaget implies unconditional acceptance of Panaget's prices and these general terms and conditions.

#### 2 - APPLICABLE LAW - IURISDICTION

Any question concerning these general terms and conditions, as well as the contracts to which they apply, shall be

governed by French law. In the event of a dispute, any difference concerning these general terms and conditions, as well as the contracts to which they apply, shall be dealt with only by the Trade Court of the town where Panaget has its registered office, even in the case of a summary ruling, proceedings against a guarantor which may take the form of giving third party notice, a summons or a plurality of defendants.

4 - GOODS

Sales agreements are concluded validly only after written confirmation or the start of execution by Panaget of the corresponding orders. However, any order commits the Client as soon as it is issued regardless of the bearer or the signatory. Any amendment made by Panaget at the time it confirms the order shall be deemed accepted in full in the absence of a written refusal by the Client within two working days starting from the date of its communication and at the latest before its

No order may be cancelled and/or assigned without Panaget's agreement.

They shall comply with the technical specification or, alternatively, with current AFNOR standards. The quota for the Goods (wood flooring and wall panelling) will be set per sqm.

#### 5 - RESERVED TITLE

5 - RESERVED HILE
GOODS ARE SOLD WITH TITLE RESERVED UNTIL FULL
PAYMENT HAS BEEN MADE. IN THIS RESPECT, PAYMENT
MEANS CLEARED FUNDS SHOWING IN Panaget'S BANK
ACCOUNT REPRESENTING THE PRICE OF THE GOODS, ANY
CHARGES RELEVANT TO THE ORDER AND ANY INTEREST OWING.

In the event of non-payment, even partial, by the Client of a debt on the due date, Panaget shall be able specifically to claim the cost price of the unpaid Goods or recover same at the expense and risks of the Client, Goods in stock on the Client's premises being presumed as those unpaid. Panaget shall retain any instalments paid as compensation,

without prejudice to any other claim for reparations. Modification and/or repacking of Goods still unpaid is prohibited. The Client may not under any circumstances pledge or mortgage Goods still unpaid, nor grant any securities over the latter. Finally, the Client may only resell Goods to which title is reserved for the normal needs of its business.

#### 6 - DISPATCH - DELIVERY

6.1. For any order to be delivered in France, Panaget shall be deemed to have discharged its despatch & delivery obligation as soon as the Goods are delivered to the Client's registered

office or to any other delivery point agreed with However, the Client may, at its discretion, elect to collect the Goods personally at its own expense, risks and perils. It must inform Panaget of this at the time it places the order. The Goods shall be deemed delivered at the time they are supplied to the Client in Panaget's factories, stores or warehouses, or at any other place which the latter shall nominate. However, in this case, no price reduction will be

6.2. For any order to be delivered abroad, unless stipulated otherwise, the Goods will be delivered Incoterms ICC 2010).

6.3. Lead times are given for information only and failure to meet them shall not under any circumstances cause cancellation of the order or payment of compensation. Whatever the reason, the Client may not protest against any delay in delivery if it is not up to date with its obligations to Panaget, in particular as regards payment, or if Panaget was not in possession in good time of any specifications and/or information needed for the delivery.

Notwithstanding the reserved title clause mentioned in article 5 above, the Goods shall be deemed in the Client's custody as from the date of their despatch and delivery as set forth in article 6 above. Again, as from said despatch and delivery, the Client alone shall bear the risks which the Goods might suffer or cause, for any reason whatsoever, even in the event of force majeure, accident or act by a third party.

### 8 - COMPLIANCE - ACCEPTANCE

It is essential that the Client confirms compliance of the Goods (condition, absence of any apparent defect, quantity, etc. at the time of their receipt, in the presence, where relevant, of the

If the Goods are collected by the Client, any reservation or dispute concerning an apparent noncompliance of the Goods must be recorded on the delivery note and confirmed to Panaget by registered letter with return receipt, within three days as from their collection.

Should Panaget arrange for the Goods to be shipped to the Client's premises, any reservation or dispute concerning an apparent non-compliance of the Goods must be recorded on the consignment note or CMR and confirmed to the carrier and to Panaget by registered letter with return receipt sent within days (excluding public holidays) following taking delivery of the Goods. Failing compliance with these conditions, the Goods will be deemed compliant and Panaget's liability will not be challenged accordingly, the Client being held liable for any damage suffered by Panaget as a result of failure to comply with this procedure.

The Client will have to prove the existence of any shortfalls, defects and/or discrepancies relating to the Goods.

The appearance of any samples shall reflect as far as possible that of the Goods. Again, no claim for trivial differences of appearance with samples will be entertained.

#### 9 - RETURNS - RECOVERY

No return of Goods will be accepted without express and prior agreement from Panaget. Returned Goods must be in perfect condition, shall be returned in their original packing or packaging and shall not have been used and/or modified.

Any return accepted by Panaget shall generate, at the

company's discretion, an exchange or a credit to be used against a later purchase, after qualitative and quantitative checking of the returned goods, no compensation being payable for any reason whatever. In the event that Panaget agrees to take back Goods with no

proven defect, said Goods shall be returned to Panaget by the Client at its own risk and expense, following the application of a discount of 20% on their invoiced price.

#### 10 - GUARANTEES

Without prejudice to any applicable mandatory legal guarantees, Panaget shall contractually guarantee the design quality of its wood flooring and wall panelling for 30 years in line with normal usage. The duration of the guarantee shall be mentioned on each Good and shall apply as from resale to the

However, Panaget shall not apply the guarantee to:

- downgraded or clearance Goods;
- goods not paid for in full; apparent defects not notified before or during the laying of the relevant Goods:

damage that is deliberate or caused by fair wear and tear, negligence, incorrect storage, an accidental act, an unplanned event or a case of force majeure;

- goods not laid, used or stored in compliance with the recommendations contained in the corresponding User Guide
- or printed on the packaging or in our technical list; maintenance not in accordance with recommendations
- a difference in appearance compared with that of samples which have not undergone the same exposure to UV radiation (patina);
- laying in rooms where water is in regular use (bathrooms kitchens, etc.) unless the block flooring is designed specifically for this purpose;
- if the product is installed in locations subject to significant changes in humidity, such as saunas, steam rooms and swimming pools:
- faults related to failure to comply with the climatic conditions laid down and which would have been avoided if the humidity of the air had been regulated by the use of a humidifier or a dehumidifier and appropriate ventilation;
- cases where the Client or the user has personally repaired defective Goods or has had them repaired by a third party
- (other than minor repairs for maintenance purposes); wear due to penetration (stiletto heels, etc.) of the wood and damage to the finish (lacquer, oil, colour, etc.) related to the

Furthermore, any applicable guarantee is limited to replacing defective Goods by supplying identical or similar goods and excludes the costs of lifting a laid floor, laying another floor and any compensation.

Goods will be billed at the prices extant on the date the relevant order was made.

Goods produced to a specification are always sold and billed against the quotation, which is issued for a term of two

Carriage will either be paid by Panaget or billed as an extra, under the conditions laid down and at the price current on the day of the corresponding order by the Incoterm agreed between the Parties.

Unless specified differently, charges, taxes and any excise duties due shall be paid by the Client.

#### 12 - PAYMENT - PROCEDURES

121. As regards national sales, Goods are to be paid for in Euros at Panaget's registered office by cheque, bank transfer or commercial paper

- cash for any initial order;

- within 30 days of the invoice date for subsequent orders providing there is credit insurance.

If payment is made by bill of exchange against a statement of account, the Client must return the accepted bill within 8 days.

We do not grant discounts for early payments. 12.2. Concerning international sales, unless agreed differently, payment shall be made in cash on delivery in Euros, by SWIFT bank transfer or even, at Panaget's simple request at the time of accepting the order, by letter of credit under the conditions specified by the latter. We do not grant discounts for early payments.

12.3. In any event, if there is a risk of the Client becoming insolvent or if there will be collection issues, and/or for any other similar reason, Panaget may demand any guarantee, a deposit, a reduced payment period and/or a payment in cash before executing orders.

Payment shall be deemed made on provision of the funds to

Panaget, i.e. on the day that the amount is credited as cleared funds to one of the latter's bank accounts.

#### 13 - PAYMENT: LATE PAYMENT OR DEFAULT

Late payments will be subject to penalty interest at the European Central Bank rate plus 10 basis points from the due date until payment is made, in accordance with article L441-6 of the French commercial code.

Furthermore, any delay in payment will entail de jure suspension of the performance of any outstanding orders, removal by way of a penalty of the Client's rights to any price reduction and the immediate calling in of any debt owed to Panaget.

If you fail to make payment within 15 calendar days of being sent a first reminder, we may cancel your order, and any other unpaid orders and/or contracts, regardless of whether these have been or are being fulfilled, and of whether the payment is late. Panaget will then retain any deposits which may have been paid, without prejudice to any other compensation and any other costs.

Payment of the price shall be made on provision of the cleared funds to Panaget and will be made by the Client at Panaget's registered office or at the place nominated by the company. You may not offset any amounts which we owe you against all

or part of a payment to us. We may set a credit limit, or reduce your existing limit, or change our terms of payment, at any

The Client will have to refund any expenses incurred by failure to pay on the due date entailing a return of any bills of exchange, unpaid cheques, and by recovery of the sums owed, including fees for bailiffs and solicitors.

We may charge an automatic fixed penalty of 40 euros to cover our collection costs as specified in article L441-6 of the commercial code, and may also pass on any additional collection costs which we incur, subject to the provision of supporting documents.

#### 14 - FORCE MAIFURE

14 - FORCE MAJEURE
Cases of force majeure concerning Panaget's obligations are deemed those events over which it has no control and which it could not reasonably be expected to anticipate, insofar as their occurrence makes discharging its obligations more difficult or more burdensome. This shall also apply in all circumstances even if these are not covered by the aforementioned definition, in particular cases of war, explosion, acts of vandalism, riots, civil commotion, acts of terrorism, machine failure, fire, storm, water damage, strike, lock-out, acts by government, embargo, lack of raw materials, supply problems, changes to the regulations applicable to the supply problems, changes to the regulations applicable to the Goods, occurring in Panaget's factories and/or premises and/ or on the premises of suppliers and/or service providers used by the company.

#### 15 - PERSONAL DATA

The Parties undertake to comply with the regulations relating to the collection and processing of personal data, including Regulation (EU) 2016/679 of the European Parliament and of the Council dated 27 April 2016 (the "GDPR"). As the data controller, Panaget processes its customers' data electronically to manage orders. Personal data collected in this context (customer's company name, first name and surname of the customer's contact person, email address, business telephone or fax number) is strictly necessary to fulfil the order, delivery, billing and collection. This data is kept during the commercial relationship and for the duration of the legal retention period. Recipients of the data include our customer services, sales, billing and collection departments, and our subcontractors responsible for delivery. Customers have the right to access, rectify, erase and object to the processing of their personal data by sending an email to dpo@panaget.com or by writing to PANAGET - Data Protection Officer - 3 Rue d'Orgères, 35230 Bourgbarré. Customers who feel that Panaget has failed to respect their rights and adequately address their complaints. respect their rights and adequately address their complaints may complain to the French Data Protection Authority (Commission nationale de l'informatique et des libertés or

49

	TIMELESS NATURAL HUES								DAYLI		
	BOIS FLOTTÉ	SATIN	OPALE	TOPAZE	NATURAL OIL	MIEL	SABLE	SHABI CHAUX	SAPHIR		
COLOUR CHART	•				٨		٨	۵			
The 24 Panaget finishes								Ö			
CLASSIC (select)	Orféo 139-11/14 Diva 139-12/14	Orféo 139-11/14 Diva 90-12	Diva 139-12/14	Orféo 139-11 Diva 90-12							
	Diva 184-12/14	Diva 139-12/14 Diva 184-14 Chevron 90 Carmen n°1,2,5		Diva 139-12/14 Diva 184-14 Chevron 90 Sonate 140-14							
AUTHENTIC (middle grade)	Diva 139-12/14 Diva 184-12/14/15	Herringbone 90 (mixed Cl/Auth)	Diva 184-12	Diva 139-12/14 Diva 184-12/14/15	Sonate 90-14 Sonate 140-14	Diva 139-12/14 Diva 184-14	Diva 223-15 Chevron 139		Diva 139-14 Diva 184-14		
	Diva 223-15 Herringbone 139 Chevron 90 Chevron 139	Sonate 90-14		Diva 223-15 Herringbone 90 (mixed Cl/Auth) Herringbone 139 Sonate 90-14 Sonate 140-14		Herringbone 139			Sonate 140-14		
TRADITION	Alto 139*1210	Orféo 139-11/14 Alto 139*1210		Alto 139*1210			Orféo 139-11/14 Alto 139*1210		Orféo 139-11/14		
ZENITUDE (rustic)	Diva 90-12 Diva 139-12/14				Diva 139-12/14 Diva 184-14	Chevron 139 Sonate 90-14	Diva 139-12 Diva 184-12/14	Alto 139*1210			
	Diva 184-12/14 Herringbone 139 Sonate 90-14 Sonate 140-14					Sonate 140-14					
ZENITUDE-ORIGINE (aged bevels)							Diva 139-14 Diva 184-14 Sonate 140-14	Herringbone 139			
ZENITUDE-SALVAGIO (structured, sometimes irregular facings)					Diva 139-14						
MIX	Single plank 139 Alto 139*2010		Single plank 139	Single plank 139 Alto 139*2010							
	Alto 184*2010			Alto 184*2010							
INTENSO	Diva 139-12 Diva 184-14										

GHT W	HITES		SUBTLE GREYS							ELEGANT BROWNS					
WHITE OIL	LINEN	TUFEAU	CAFÉ CRÈME	RAFIA	GREY OIL	CENDRE	TOPIA	FLANELLE	ARGILE	HABANO	CUIR	FAUVE	CUIVRE	TOURBE	
٨	•	٨	•	٨	٨	٨	•	٨	•	•	۵	**	٨	•	
														*	
	Diva 90-12 Diva 139-14														
	Diva 139-12 Herringbone 90 (mixed CI/Auth)	Diva 139-14 Diva 184-15 Heringbone 90 (mixed Cl/Auth)	Chevron 139	Diva 184-15				Diva 184-15	Diva 223-15	Herringbone 90 (mixed CI/Auth)	Diva 90-12 Diva 139-12/14 Diva 134-12/14/15				
			Alto 139*1210								Orféo 139-14		39 / 14 mm click		
Diva 139-12 Diva 184-14	Diva 139-12 Diva 184-12/14 Sonate 140-14	Diva 139-12 Diva 184-12/14 Chevron 90	Diva 139-12 Diva 184-14 Sonate 140	Diva 139-12 Diva 184-12/14	Diva 184-14	Diva 184-14	Diva 184-14	Diva 184-12/14	Diva 184-14	Diva 139-12		Diva 139-14 Diva 184-14	Available only in Flamed beech, Diva 139 / 14	Diva 184-14	
		Diva 139-14 Diva 184-14 Herringbone 139						Herringbone 139			Diva 139-14 Diva 184-14 Sonate 140-14		only in Fla	Diva 184-14	
					Diva 139-14								ailable		
	Single plank 139												A		
		Diva 139-12									Diva 139-12 Diva 184-14				





# IMAGINE BY PANAGET, the wood flooring visualizer with more than 100 references.



une société du **groupe Bouyer Leroux** 

## www.panaget.com

3, rue d'Orgères 35230 Bourgbarré - France Tél. I 0033 2 99 05 77 77 Fax I 0033 2 99 57 73 55